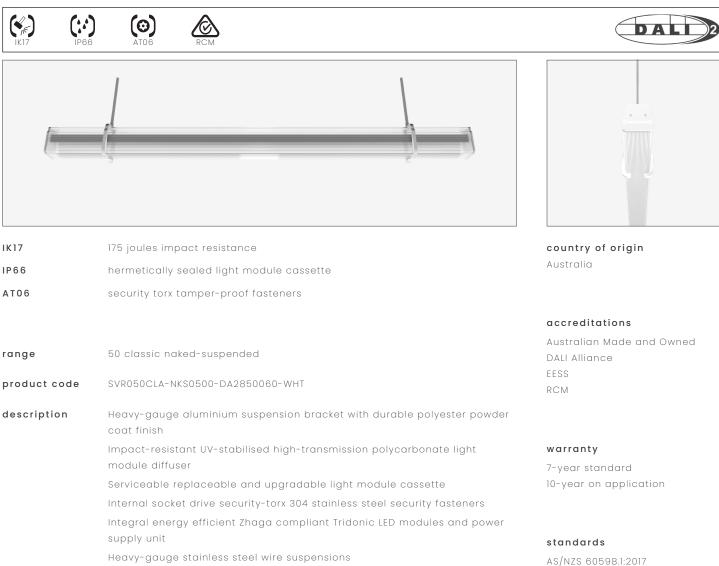


## 50 classic **naked-suspended** - SVR050CLA-NKS0500-DA2850060-WHT



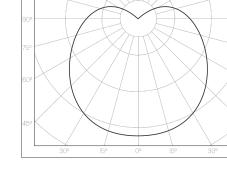
**applications** extremely robust suspended mount luminaire that enhances safety and security in the most challenging environments. a durable construction ensures dependable operation and superior performance under harsh

custodial, public areas, and secure healthcare

operating conditions; ideal for applications such as transportation,

1.0 m circular flex connection

polar curve





(SURVIVOR) | sales@survivorlighting.com +61 2 9191 9800 AS/NZS 60598.2.1:2014 AS 60529-2004

ANSI/IES LM-79-19

ANSI/IES LM-80-21

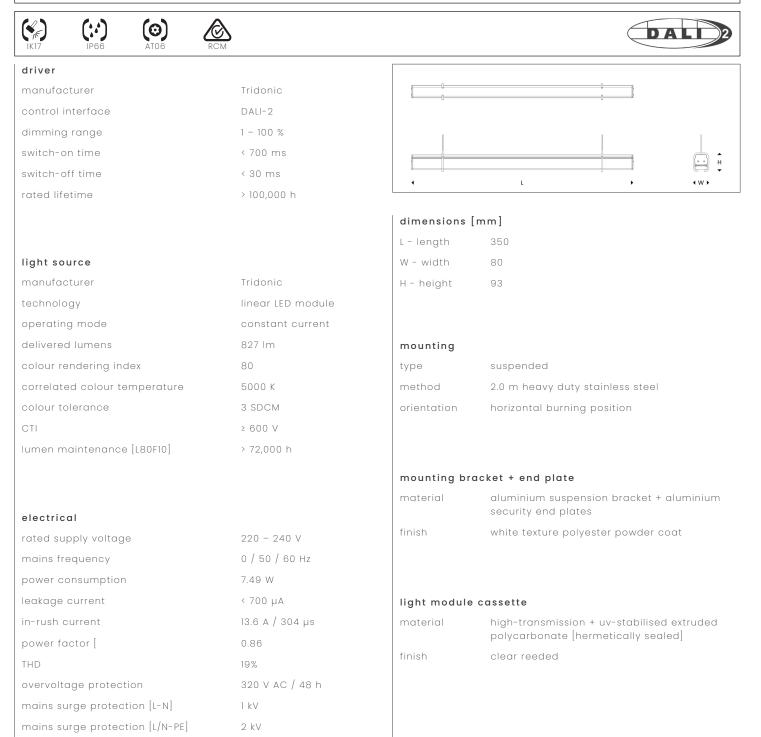
ANSI/IES TM-21-21

IEC/EN 62262:2002+A1:2021



## 50 classic naked-suspended - SVR050CLA-NKS0500-DA2850060-WHT





## maximum circuit breaker loads

conductor size	1.5mm²		2.5mm <sup>2</sup>		1.5mm²		2.5mm²	
circuit breaker type	C10	C13	C16	C20	B10	B13	B16	B20
luminaire quantity	30	38	46	58	18	23	28	35



sales@survivorlighting.com +61 2 9191 9800 (SURVIVOR)

NOTE: Tridonic drivers are designed for a life-time as stated when operating under normal reference conditions with a failure probability of < 10%. lifetime declarations do not represent warranty claim. driver is not covered under warranty if has been opened | maximum circuit breaker values are calculated from inrush current. calculations use typical values from ABB series S200 as a reference, actual values may differ due to used circuit breaker types and installation environment | photometric data is nominal and intended for general information purposes only, it is not to be relied upon nor used in place of photometry files issued by Survivor Lighting Pty Ltd. ± 5% measurement uncertainty | data subject to change without notice. E&OE