
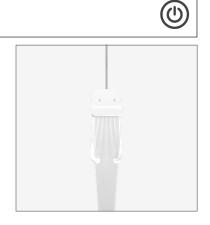


50 classic **naked-suspended** - SVR050CLA-NKS1500-FXD835080-WHT









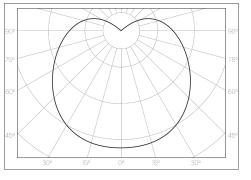
ANSI/IES LM-80-21

ANSI/IES TM-21-21

| IK17 | 175 joules impact resistance | country of origin | |
|--------------|--|---|--|
| IP66 | hermetically sealed light module cassette | Australia | |
| AT06 | security torx tamper-proof fasteners | | |
| | | accreditations | |
| range | 50 classic naked-suspended | Australian Made and Owned EESS RCM | |
| product code | SVR050CLA-NKS1500-FXD835080-WHT | | |
| description | Heavy-gauge aluminium suspension bracket with durable polyester powder coat finish | warranty | |
| | Impact-resistant UV-stabilised high-transmission polycarbonate light module diffuser | 7-year standard 10-year on application | |
| | Serviceable replaceable and upgradable light module cassette | | |
| | Internal socket drive security-torx 304 stainless steel security fasteners | | |
| | Integral energy efficient Zhaga compliant Tridonic LED modules and power | standards | |
| | supply unit | AS/NZS 60598.1:2017 | |
| | Heavy-gauge stainless steel wire suspensions | AS/NZS 60598.2.1:2014 | |
| | 1.0 m circular flex connection | AS 60529-2004 | |
| | | IEC/EN 62262:2002+A1:2021 | |
| | | ANSI/IES LM-79-19 | |

applications extremely robust suspended mount luminaire that enhances safety and security in the most challenging environments. a durable construction ensures dependable operation and superior performance under harsh operating conditions; ideal for applications such as transportation, custodial, public areas, and secure healthcare

polar curve





sales@survivorlighting.com +61 2 9191 9800

data subject to change without notice. E&OE



control interface

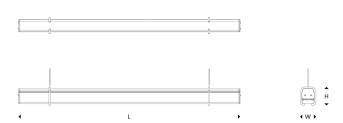
50 classic naked-suspended - SVR050CLA-NKS1500-FXD835080-WHT

fixed output



(::) (0) driver manufacturer Tridonic

| dimming range | - | | |
|-------------------------------|-------------------|--------------|--------|
| switch-on time | < 600 ms | | |
| switch-off time | < 20 ms | | |
| rated lifetime | > 100,000 h | | |
| | | dimensions [| mm] |
| | | L - length | 142 |
| light source | | W - width | 80 |
| manufacturer | Tridonic | H - height | 93 |
| technology | linear LED module | | |
| operating mode | constant current | | |
| delivered lumens | 3609 Im | mounting | |
| colour rendering index | 80 | type | sus |
| correlated colour temperature | 3500 K | method | 2.0 |
| | 2 50 0 1 | | l= = - |



1420

80 light s manuf 93 techno opera delive colour suspended correlo 2.0 m heavy duty stainless steel colour tolerance 3 SDCM horizontal burning position orientation CTI ≥ 600 V lumen maintenance [L80F10] > 72,000 h mounting bracket + end plate m finisł white texture polyester powder coal

| electrical | |
|---------------------------------|-----------------|
| rated supply voltage | 220 - 240 V |
| mains frequency | 0 / 50 / 60 Hz |
| power consumption | 33.31 W |
| leakage current | < 230 µA |
| in-rush current | 23.0 A / 174 µs |
| power factor [| 0.98 |
| THD | 6% |
| overvoltage protection | 320 V AC / 48 h |
| mains surge protection [L-N] | 1 kV |
| mains surge protection [L/N-PE] | 2 kV |

| naterial | aluminium suspension bracket + aluminium |
|----------|--|
| | security end plates |
| nish | white texture polvester powder coat |

light module cassette

| material | high-transmission + uv-stabilised extruded polycarbonate [hermetically sealed] |
|----------|---|
| finish | clear reeded |

maximum circuit breaker loads

| conductor size | 1.5mm² | | 2.5mm ² | | 1.5mm² | | 2.5mm ² | |
|----------------------|--------|-----|--------------------|-----|--------|-----|--------------------|-----|
| circuit breaker type | C10 | C13 | C16 | C20 | B10 | B13 | B16 | B20 |
| luminaire quantity | 21 | 28 | 35 | 45 | 13 | 17 | 21 | 27 |



sales@survivorlighting.com +61 2 9191 9800

NOTE: Tridonic drivers are designed for a life-time as stated when operating under normal reference conditions with a failure probability of <10%. lifetime declarations do not represent warranty claim. driver is not covered under warranty if it has been opened | maximum circuit breaker values are calculated from inrush current. calculations use typical values from ABB series \$200 as a reference, actual values may differ due to used circuit breaker types and installation environment | photometric data is nominal and intended for general information purposes only, it is not to be relied upon nor used in place of photometry files issued by Survivor Lighting Pty Ltd. ± 5% measurement uncertainty | data subject to change without notice. E&OE