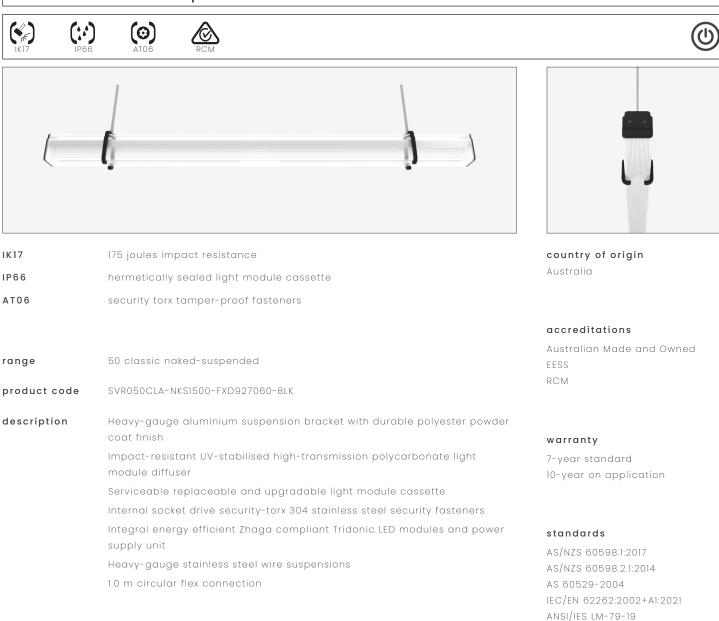
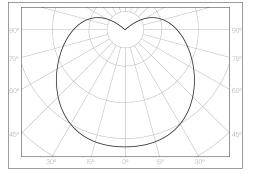


50 classic **naked-suspended** - SVR050CLA-NKS1500-FXD927060-BLK



applications extremely robust suspended mount luminaire that enhances safety and security in the most challenging environments. a durable construction ensures dependable operation and superior performance under harsh operating conditions; ideal for applications such as transportation, custodial, public areas, and secure healthcare

polar curve





ANSI/IES LM-80-21

ANSI/IES TM-21-21





50 classic **naked-suspended** - SVR050CLA-NKS1500-FXD927060-BLK



$(\cdot \cdot)$

driver

manufacturer

control interface

dimming range

switch-on time

switch-off time

rated lifetime

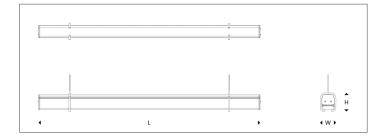


(0)



Tridonic fixed output

- < 600 ms
- < 20 ms
- > 100,000 h



80 light source W - width manufacturer Tridonic H - height 93 technology linear LED module operating mode constant current delivered lumens 2186 lm mounting colour rendering index 90 type suspended correlated colour temperature 2700 K method 2.0 m heavy duty stainless steel colour tolerance 3 SDCM orientation horizontal burning position CTI ≥ 600 V lumen maintenance [L80F10] > 72,000 h

electrical

rated supply voltage	220 - 240 V
mains frequency	0 / 50 / 60 Hz
power consumption	24.98 W
leakage current	< 230 µA
in-rush current	23.0 A / 174 µs
power factor [0.98
THD	6%
overvoltage protection	320 V AC / 48 h
mains surge protection [L-N]	1 kV
mains surge protection [L/N-PE]	2 kV

mounting bracket + end plate

dimensions [mm]

1420

L - length

m

fi

m

fi

naterial	aluminium suspension bracket + aluminium security end plates
	black texture polyester powder coat

light module cassette

naterial	high-transmission + uv-stabilised extrude polycarbonate [hermetically sealed]
inish	clear reeded

maximum circuit breaker loads

conductor size	1.5mm²		2.5mm²		1.5mm²		2.5mm ²	
circuit breaker type	C10	C13	C16	C20	B10	B13	B16	B20
luminaire quantity	21	28	35	45	13	17	21	27



sales@survivorlighting.com +61 2 9191 9800

NOTE: Tridonic drivers are designed for a life-time as stated when operating under normal reference conditions with a failure probability of <10%. lifetime declarations do not represent warranty claim. driver is not covered under warranty if it has been opened | maximum circuit breaker values are calculated from inrush current. calculations use typical values from ABB series \$200 as a reference, actual values may differ due to used circuit breaker types and installation environment | photometric data is nominal and intended for general information purposes only. it is not to be relied upon nor used in place of photometry files issued by Survivor Lighting Pty Ltd. ± 5% measurement uncertainty | data subject to change without notice. E&OE