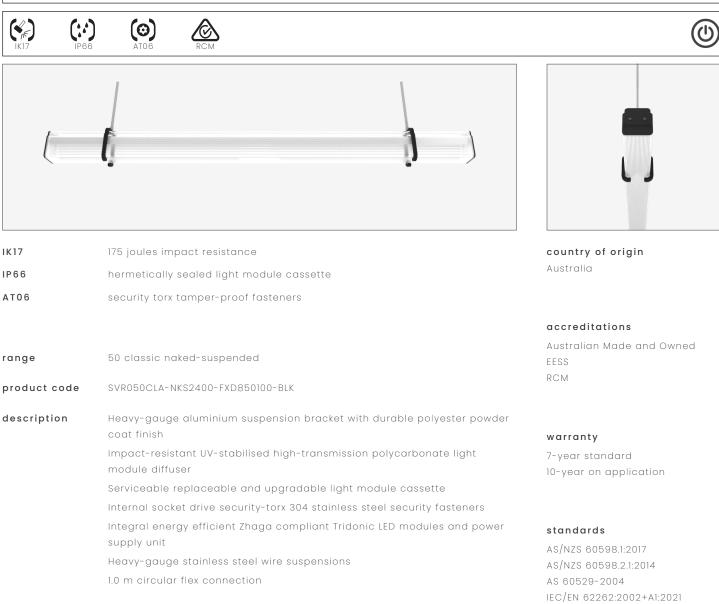
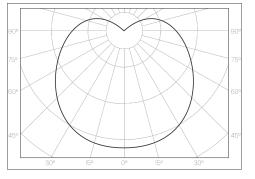


50 classic naked-suspended - SVR050CLA-NKS2400-FXD850100-BLK



applications extremely robust suspended mount luminaire that enhances safety and security in the most challenging environments. a durable construction ensures dependable operation and superior performance under harsh operating conditions; ideal for applications such as transportation, custodial, public areas, and secure healthcare

polar curve





(SURVIVOR)

1

ANSI/IES LM-79-19 ANSI/IES LM-80-21

ANSI/IES TM-21-21



50 classic naked-suspended - SVR050CLA-NKS2400-FXD850100-BLK



$(\cdot \cdot)$

driver

manufacturer

control interface

dimming range switch-on time

switch-off time

rated lifetime

electrical

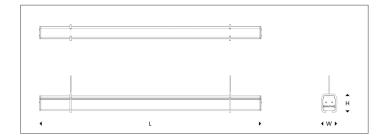


(0)



Tridonic fixed output

- < 700 ms
- < 50 ms
- > 100,000 h



80 light source W - width manufacturer Tridonic H - height 93 technology linear LED module operating mode constant current delivered lumens 11030 lm mounting colour rendering index 80 type suspended 5000 K correlated colour temperature method 2.0 m heavy duty stainless steel colour tolerance 3 SDCM orientation horizontal burning position CTI ≥ 600 V lumen maintenance [L80F10] > 72,000 h mounting bracket + end plate m

electrical	
rated supply voltage	220 - 240 V
mains frequency	0 / 50 / 60 Hz
power consumption	99.91 W
leakage current	< 350 µA
in-rush current	22.4 A / 176 µs
power factor [0.98
THD	6%
overvoltage protection	320 V AC / 48 h
mains surge protection [L-N]	1 kV
mains surge protection [L/N-PE]	2 kV

naterial	aluminium suspension bracket + aluminium
	security end plates
inish	black texture polyester powder coat

light module cassette

fi

dimensions [mm]

2260

L - length

material	high-transmission + uv-stabilised extruded polycarbonate [hermetically sealed]
finish	clear reeded

maximum circuit breaker loads

conductor size	1.5mm²		2.5mm ²		1.5mm²		2.5mm ²	
circuit breaker type	C10	C13	C16	C20	B10	B13	B16	B20
luminaire quantity	10	14	18	22	6	8	11	13



sales@survivorlighting.com +61 2 9191 9800

NOTE: Tridonic drivers are designed for a life-time as stated when operating under normal reference conditions with a failure probability of <10%. lifetime declarations do not represent warranty claim. driver is not covered under warranty if it has been opened | maximum circuit breaker values are calculated from inrush current. calculations use typical values from ABB series \$200 as a reference, actual values may differ due to used circuit breaker types and installation environment | photometric data is nominal and intended for general information purposes only. it is not to be relied upon nor used in place of photometry files issued by Survivor Lighting Pty Ltd. ± 5% measurement uncertainty | data subject to change without notice. E&OE

