



## 50 classic recessed - SVR050CLA-REC2900-FXD935080-WHT
















IK17 175 joules impact resistance

IP66 hermetically sealed light module cassette

AT06 security torx tamper-proof fasteners

range 50 classic recessed

product code SVR050CLA-REC2900-FXD935080-WHT

**description** Heavy-gauge extruded aluminium mounting base and security caps with

durable polyester powder coat finish

Impact-resistant UV-stabilised high-transmission polycarbonate light

module diffuser

Serviceable replaceable and upgradable light module cassette

Internal socket drive security-torx 304 stainless steel security fasteners

Integral energy efficient Zhaga compliant Tridonic LED modules and power

supply unit

Direct-fix or recessed butterfly bracket
Internal stainless steel wire safety lanyards

1.0 m circular flex connection

applications extremely robust recessed mount luminaire that enhances safety and

security in the most challenging environments. a durable construction ensures dependable operation and superior performance under harsh operating conditions; ideal for applications such as transportation,

custodial, public areas, and secure healthcare

country of origin Australia

accreditations

Australian Made and Owned

EESS RCM

warranty

7-year standard 10-year on application

standards

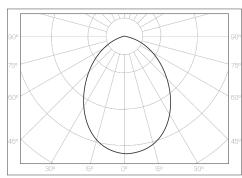
AS/NZS 60598.1:2017 AS/NZS 60598.2.1:2014 AS/NZS 60598.2.2:2016

AS 60529-2004

IEC/EN 62262:2002+A1:2021

ANSI/IES LM-79-19 ANSI/IES LM-80-21 ANSI/IES TM-21-21

polar curve





sales@survivorlighting.com +61 2 9191 9800

+61 2 9191 9800





## 50 classic recessed - SVR050CLA-REC2900-FXD935080-WHT









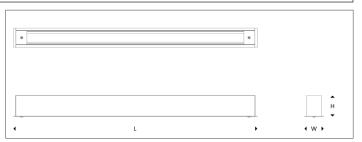


#### driver

manufacturer Tridonic control interface fixed output

dimming range

switch-on time < 600 ms switch-off time < 20 ms rated lifetime > 100,000 h



# light source

manufacturer Tridonic

technology linear LFD module operating mode constant current

4643 lm delivered lumens colour rendering index 90 correlated colour temperature 3500 K colour tolerance 3 SDCM CTI ≥ 600 V lumen maintenance [L80F10] > 72,000 h

### dimensions [mm]

L - length 2950 W - width 96 H - height 102 cut-out 2935 x 81

#### mounting

type recessed

method direct-fix or butterfly bracket

orientation horizontal or vertical burning position

#### electrical

220 - 240 V rated supply voltage 0 / 50 / 60 Hz mains frequency 66.62 W power consumption leakage current < 230 µA 23.0 A / 174 µs in-rush current

power factor [ 0.98

THD 6%

mains surge protection [L-N] 1 kV mains surge protection [L/N-PE] 2 kV

#### mounting base + end caps

material extruded aluminium base + security end caps

finish white texture polyester powder coat

## light module cassette

material high-transmission + uv-stabilised extruded

polycarbonate [hermetically sealed]

finish clear reeded

## maximum circuit breaker loads

overvoltage protection

conductor size	1.5mm²		2.5mm <sup>2</sup>		1.5mm²		2.5mm <sup>2</sup>	
circuit breaker type	C10	C13	C16	C20	B10	B13	B16	B20
luminaire quantity	10	14	17	22	6	8	10	13

320 V AC / 48 h



sales@survivorlighting.com +61 2 9191 9800