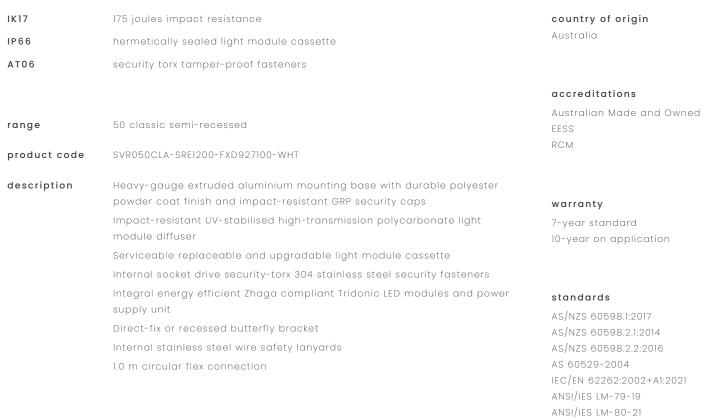


50 classic semi-recessed - SVR050CLA-SRE1200-FXD927100-WHT

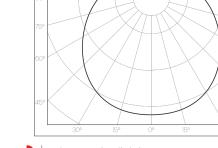


$(\cdot \cdot)$ (0)



applications extremely robust semi-recessed mount luminaire that enhances safety and security in the most challenging environments. a durable construction ensures dependable operation and superior performance under harsh operating conditions; ideal for applications such as transportation, custodial, public areas, and secure healthcare

polar curve





ANSI/IES TM-21-21



50 classic semi-recessed - SVR050CLA-SRE1200-FXD927100-WHT



(::)

driver

manufacturer

control interface

dimming range switch-on time

switch-off time

rated lifetime



(0)




Tridonic

fixed output

< 700 ms

< 50 ms

> 100,000 h



light source W - width 96 manufacturer Tridonic H - height 138 technology linear LED module cut-out 1255 x 81 operating mode constant current delivered lumens 2915 Im colour rendering index 90 correlated colour temperature 2700 K mounting colour tolerance 3 SDCM type semi-recessed CTL ≥ 600 V method direct-fix or butterfly bracket lumen maintenance [L80F10] > 72,000 h orientation horizontal or vertical burning position

dimensions [mm]

1270

L - length

electrical mounting base + end caps 220 - 240 V rated supply voltage material extruded aluminium base + GRP security end caps 0 / 50 / 60 Hz mains frequency finish white texture polyester powder coat + white GRP 33.31 W power consumption leakage current < 350 µA 22.4 A / 176 µs in-rush current power factor [0.98 light module cassette THD 6% material high-transmission + uv-stabilised extruded polycarbonate [hermetically sealed] overvoltage protection 320 V AC / 48 h finish clear reeded mains surge protection [L-N] 1 kV mains surge protection [L/N-PE] 2 kV

maximum circuit breaker loads

conductor size	1.5mm²		2.5mm²		1.5mm²		2.5mm ²	
circuit breaker type	C10	C13	C16	C20	B10	B13	B16	B20
luminaire quantity	21	28	36	45	13	17	22	27

(SURVIVOR)

sales@survivorlighting.com +61 2 9191 9800

NOTE: Tridonic drivers are designed for a life-time as stated when operating under normal reference conditions with a failure probability of <10%. lifetime declarations do not represent warranty claim, driver is not covered under warranty if has been opened | maximum circuit breaker values are calculated from inrush current, calculations use typical values from ABB series S200 as a reference, actual values may differ due to used circuit breaker types and installation environment | photometric data is nominal and intended for general information purposes only, it is not to be relied upon nor used in place of photometry files issued by Survivor Lighting Pty Ltd. ± 5% measurement uncertainty | data subject to change without notice, E&OE