



50 classic semi-recessed - SVR050CLA-SRE1500-DA2827040-WHT



IK17














IP66 hermetically sealed light module cassette

AT06 security torx tamper-proof fasteners

range 50 classic semi-recessed

product code SVR050CLA-SRE1500-DA2827040-WHT

description Heavy-gauge extruded aluminium mounting base with durable polyester

powder coat finish and impact-resistant GRP security caps

Impact-resistant UV-stabilised high-transmission polycarbonate light

module diffuser

Serviceable replaceable and upgradable light module cassette

Internal socket drive security-torx 304 stainless steel security fasteners

Integral energy efficient Zhaga compliant Tridonic LED modules and power

supply unit

Direct-fix or recessed butterfly bracket
Internal stainless steel wire safety lanyards

1.0 m circular flex connection

applications extremely robust semi-recessed mount luminaire that enhances safety

and security in the most challenging environments. a durable construction ensures dependable operation and superior performance under harsh

operating conditions; ideal for applications such as transportation, custodial, public areas, and secure healthcare

country of origin

Australia

accreditations

Australian Made and Owned

DALI Alliance

EESS RCM

warranty

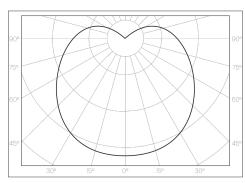
7-year standard 10-year on application

standards

AS/NZS 60598.1:2017 AS/NZS 60598.2.1:2014 AS/NZS 60598.2.2:2016 AS 60529-2004 IEC/EN 62262:2002+A1:2021 ANSI/IES LM-79-19 ANSI/IES LM-80-21

ANSI/IES TM-21-21

polar curve





sales@survivorlighting.com +61 2 9191 9800

+61 2 9191 9800





50 classic semi-recessed - SVR050CLA-SRE1500-DA2827040-WHT












driver

manufacturer Tridonic control interface DALI-2 dimming range 1 - 100 % switch-on time < 600 ms switch-off time < 20 ms rated lifetime > 100,000 h



light source

manufacturer Tridonic

technology linear LFD module operating mode constant current

delivered lumens 1699 Im colour rendering index 80 correlated colour temperature 2700 K colour tolerance 3 SDCM CTI ≥ 600 V lumen maintenance [L80F10] > 72,000 h

dimensions [mm]

L - length 1550 W - width 96 H - height 138 cut-out 1535 x 81

mounting

type semi-recessed

method direct-fix or butterfly bracket

orientation horizontal or vertical burning position

electrical

220 - 240 V rated supply voltage 0 / 50 / 60 Hz mains frequency 16.66 W power consumption leakage current < 230 µA

in-rush current 23.0 A / 174 µs power factor [0.98

THD 6%

overvoltage protection 320 V AC / 48 h

mains surge protection [L-N] 1 kV mains surge protection [L/N-PE] 2 kV

mounting base + end caps

material extruded aluminium base + GRP security end

caps

finish white texture polyester powder coat + white GRP

light module cassette

material high-transmission + uv-stabilised extruded

polycarbonate [hermetically sealed]

finish clear reeded

maximum circuit breaker loads

conductor size	1.5mm²		2.5mm ²		1.5mm²		2.5mm ²	
circuit breaker type	C10	C13	C16	C20	B10	B13	B16	B20
luminaire quantity	21	28	35	45	13	17	21	27



sales@survivorlighting.com +61 2 9191 9800