



### 50 classic suspended - SVR050CLA-SUS2600-FXD840020-WHT

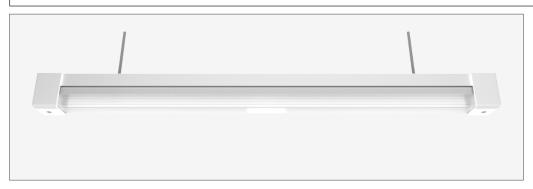














IK17 175 joules impact resistance

**IP66** hermetically sealed light module cassette

AT06 security torx tamper-proof fasteners

50 classic suspended range

product code SVR050CLA-SUS2600-FXD840020-WHT

Heavy-gauge extruded aluminium mounting base with durable polyester powder coat finish and impact-resistant GRP security caps

Impact-resistant UV-stabilised high-transmission polycarbonate light

module diffuser

Serviceable replaceable and upgradable light module cassette

Internal socket drive security-torx 304 stainless steel security fasteners

Integral energy efficient Zhaga compliant Tridonic LED modules and power

supply unit

Heavy-gauge stainless steel wire suspensions

Internal stainless steel wire safety lanyards

1.0 m circular flex connection

extremely robust suspended mount luminaire that enhances safety and

security in the most challenging environments. a durable construction ensures dependable operation and superior performance under harsh operating conditions; ideal for applications such as transportation,

custodial, public areas, and secure healthcare

# country of origin

Australia

### accreditations

Australian Made and Owned EESS RCM

#### warranty

7-year standard 10-year on application

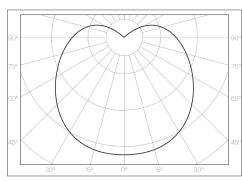
# standards

AS/NZS 60598.1:2017 AS/NZS 60598.2.1:2014 AS 60529-2004 IEC/EN 62262:2002+A1:2021 ANSI/IES LM-79-19 ANSI/IES LM-80-21 ANSI/IES TM-21-21

# polar curve

applications

description





sales@survivorlighting.com +61 2 9191 9800





# 50 classic suspended - SVR050CLA-SUS2600-FXD840020-WHT









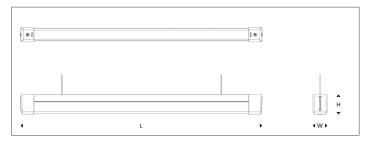


#### driver

manufacturer Tridonic control interface fixed output

dimming range

switch-on time < 700 ms switch-off time < 50 ms rated lifetime > 100,000 h



# light source

manufacturer Tridonic

technology linear LFD module operating mode constant current

delivered lumens 2518 Im colour rendering index 80 correlated colour temperature 4000 K

colour tolerance 3 SDCM CTI ≥ 600 V lumen maintenance [L80F10] > 72,000 h

### dimensions [mm]

L - length 2650 72 W - width H - height 99

### mounting

type suspended

method 2.0 m heavy duty stainless steel orientation horizontal burning position

#### electrical

220 - 240 V rated supply voltage 0 / 50 / 60 Hz mains frequency 22.48 W power consumption leakage current < 350 µA 23.0 A / 174 µs in-rush current

power factor [ 0.98

THD 6%

mains surge protection [L-N] 1 kV mains surge protection [L/N-PE] 2 kV

## mounting base + end caps

material extruded aluminium base + GRP security end

caps

finish white texture polyester powder coat + white GRP

#### light module cassette

material high-transmission + uv-stabilised extruded

polycarbonate [hermetically sealed]

finish clear reeded

### maximum circuit breaker loads

overvoltage protection

conductor size	1.5mm²		2.5mm <sup>2</sup>		1.5mm²		2.5mm <sup>2</sup>	
circuit breaker type	C10	C13	C16	C20	B10	B13	B16	B20
luminaire quantity	10	14	17	22	6	8	10	13

320 V AC / 48 h



sales@survivorlighting.com +61 2 9191 9800