

50 classic suspended - SVR050CLA-SUS2900-FXD940080-WHT



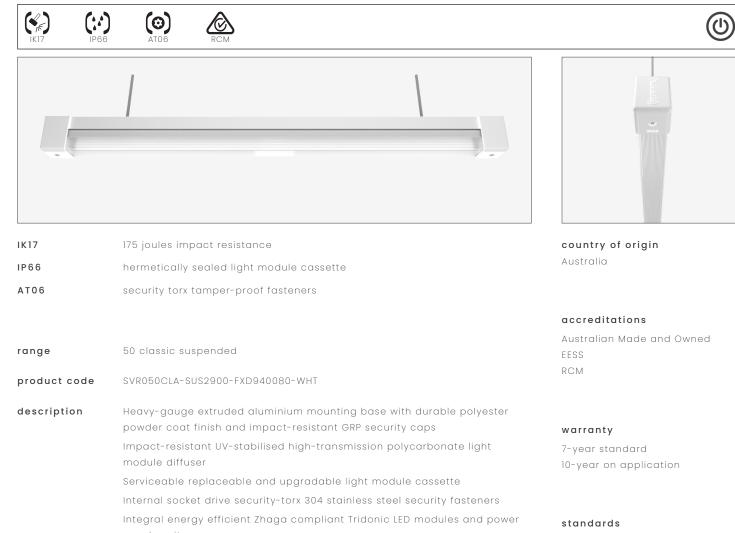
AS/NZS 60598.1:2017

AS 60529-2004

ANSI/IES LM-79-19 ANSI/IES LM-80-21 ANSI/IES TM-21-21

AS/NZS 60598.2.1:2014


IEC/EN 62262:2002+A1:2021



supply unit Heavy-gauge stainless steel wire suspensions Internal stainless steel wire safety lanyards 1.0 m circular flex connection

applications extremely robust suspended mount luminaire that enhances safety and security in the most challenging environments. a durable construction ensures dependable operation and superior performance under harsh operating conditions; ideal for applications such as transportation, custodial, public areas, and secure healthcare

polar curve







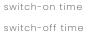
50 classic suspended - SVR050CLA-SUS2900-FXD940080-WHT

< 20 ms

> 100,000 h



$(\cdot \cdot)$ (0) driver manufacturer Tridonic control interface fixed output dimming range < 600 ms



rated lifetime

	 I ©	
		(morecond

light source

electrical

rated supply voltage

mains frequency power consumption

leakage current

in-rush current

power factor [

overvoltage protection mains surge protection [L-N]

THD

manufacturer	Tridonic
technology	linear LED module
operating mode	constant current
delivered lumens	9491 lm
colour rendering index	90
correlated colour temperature	4000 K
colour tolerance	3 SDCM
CTI	≥ 600 V
lumen maintenance [L80F10]	> 72,000 h

dimensions [mm]

r

f

m

fir

L - length	2930
W - width	72
H - height	99

mounting	
type	suspended
method	2.0 m heavy duty stainless steel
orientation	horizontal burning position

mounting base + end caps

material	extruded aluminium base + GRP security end
	caps
finish	white texture polyester powder coat + white GRP

light module cassette

naterial	high-transmission + uv-stabilised extruded polycarbonate [hermetically sealed]
nish	clear reeded

maximum circuit breaker loads

mains surge protection [L/N-PE]

conductor size	1.5mm²		2.5mm ²		1.5mm²		2.5mm ²	
circuit breaker type	C10	C13	C16	C20	B10	B13	B16	B20
luminaire quantity	10	14	17	22	6	8	10	13

220 - 240 V

99.91 W

< 230 µA

0.98

6%

1 kV

2 kV

0 / 50 / 60 Hz

23.0 A / 174 µs

320 V AC / 48 h



sales@survivorlighting.com +61 2 9191 9800

NOTE: Tridonic drivers are designed for a life-time as stated when operating under normal reference conditions with a failure probability of <10%. lifetime declarations do not represent warranty claim. driver is not covered under warranty if it has been opened | maximum circuit breaker values are calculated from inrush current. calculations use typical values from ABB series \$200 as a reference, actual values may differ due to used circuit breaker types and installation environment | photometric data is nominal and intended for general information purposes only, it is not to be relied upon nor used in place of photometry files issued by Survivor Lighting Pty Ltd. ± 5% measurement uncertainty | data subject to change without notice. E&OE