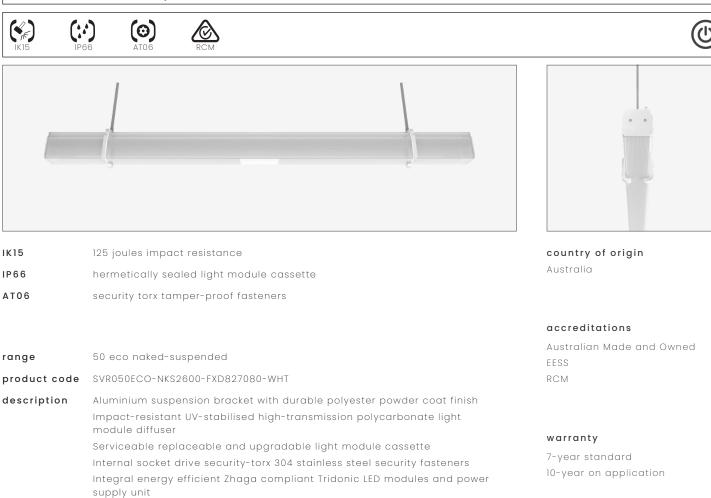


extreme lighting | no boundaries

## 50 eco naked-suspended - SVR050ECO-NKS2600-FXD827080-WHT

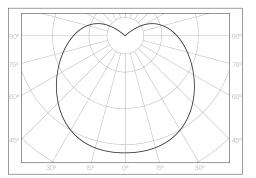


Heavy-gauge stainless steel wire suspensions

1.0 m circular flex connection

applications highly robust suspended luminaire that enhances safety and security in challenging environments. a durable construction ensures dependable operation and superior performance under harsh operating conditions; ideal for applications such as transportation, custodial, public areas, and secure healthcare

## polar curve





sales@survivorlighting.com +61 2 9191 9800

data subject to change without notice. E&OE

standards

AS/NZS 60598.1:2017 AS/NZS 60598.2.1:2014 AS 60529-2004

ANSI/IES LM-79-19

ANSI/IES LM-80-21

ANSI/IES TM-21-21

IEC/EN 62262:2002+A1:2021





manufacturer control interface dimming range switch-on time

switch-off time

rated lifetime

# 50 eco naked-suspended - SVR050ECO-NKS2600-FXD827080-WHT

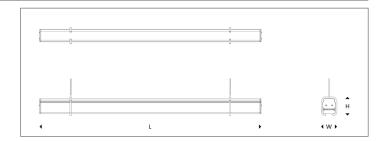


# (0) $(\cdot)$ driver

Tridonic
fixed output
-
< 700 ms

< 50 ms

> 100,000 h



#### L - length 2540 80 light source W - width manufacturer Tridonic H - height 93 technology linear LED module operating mode constant current delivered lumens 6486 lm colour rendering index 80 mounting 2700 K correlated colour temperature type suspended colour tolerance 3 SDCM 2.0 m heavy duty stainless steel method CTI ≥ 600 V orientation horizontal burning position lumen maintenance [L80F10] > 72,000 h

## electrical

rated supply voltage	220 - 240 V
mains frequency	0 / 50 / 60 Hz
power consumption	59.96 W
leakage current	< 350 µA
in-rush current	23.0 A / 174 µs
power factor [	0.98
THD	6%
overvoltage protection	320 V AC / 48 h
mains surge protection [L-N]	1 kV
mains surge protection [L/N-PE]	2 kV

## suspension bracket + end plates

material	aluminium suspension bracket + aluminium security end plates
finish	white texture polyester powder coat

## light module cassette

dimensions [mm]

material	high-transmission + uv-stabilised extruded polycarbonate [hermetically sealed]
finish	translucent reeded

## maximum circuit breaker loads

conductor size	1.5mm²		2.5mm <sup>2</sup>		1.5mm²		2.5mm²	
circuit breaker type	C10	C13	C16	C20	B10	B13	B16	B20
luminaire quantity	10	14	17	22	6	8	10	13



sales@survivorlighting.com +61 2 9191 9800

NOTE: Tridonic drivers are designed for a life-time as stated when operating under normal reference conditions with a failure probability of <10%. lifetime declarations do not represent warranty claim. driver is not covered under warranty if it has been opened | maximum circuit breaker values are calculated from inrush current. calculations use typical values from ABB series \$200 as a reference, actual values may differ due to used circuit breaker types and installation environment | photometric data is nominal and intended for general information purposes only, it is not to be relied upon nor used in place of photometry files issued by Survivor Lighting Pty Ltd. ± 5% measurement uncertainty | data subject to change without notice. E&OE