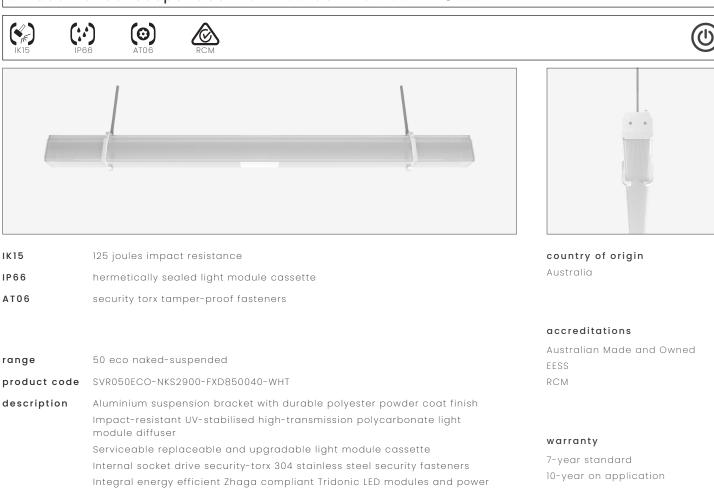


extreme lighting | no boundaries

50 eco naked-suspended - SVR050ECO-NKS2900-FXD850040-WHT



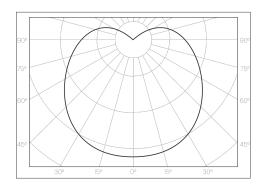
Heavy-gauge stainless steel wire suspensions

1.0 m circular flex connection

supply unit

applications highly robust suspended luminaire that enhances safety and security in challenging environments. a durable construction ensures dependable operation and superior performance under harsh operating conditions; ideal for applications such as transportation, custodial, public areas, and secure healthcare

polar curve



SURVIVOR sales@survivorlighting.com +61 2 9191 9800



standards

AS/NZS 60598.1:2017 AS/NZS 60598.2.1:2014 AS 60529-2004

ANSI/IES LM-79-19

ANSI/IES LM-80-21

ANSI/IES TM-21-21

IEC/EN 62262:2002+A1:2021



50 eco naked-suspended - SVR050ECO-NKS2900-FXD850040-WHT



$(\cdot \cdot)$

driver

manufacturer

control interface

dimming range switch-on time

switch-off time

rated lifetime

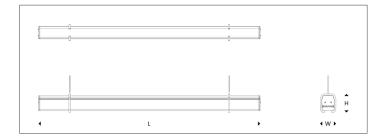




fixed output

Tridonic

- < 600 ms
- < 20 ms
- > 100,000 h



light source		W - width	80			
manufacturer	Tridonic	H - height	93			
technology	linear LED module					
operating mode	constant current					
delivered lumens	5849 lm					
colour rendering index	80	mounting				
correlated colour temperature colour tolerance CTI	5000 K 3 SDCM ≥ 600 V	type method	suspended 2.0 m heavy duty stainless steel			
lumen maintenance [L80F10]	> 72,000 h	orientation	horizontal burning position			

electrical

rated supply voltage	220 - 240 V
mains frequency	0 / 50 / 60 Hz
power consumption	49.95 W
leakage current	< 230 µA
in-rush current	23.0 A / 174 µs
power factor [0.98
THD	6%
overvoltage protection	320 V AC / 48 h
mains surge protection [L-N]	1 kV
mains surge protection [L/N-PE]	2 kV

suspension bracket + end plates

material	aluminium suspension bracket + aluminium security end plates
finish	white texture polyester powder coat

light module cassette

dimensions [mm]

2820

L - length

material	high-transmission + uv-stabilised extruded polycarbonate [hermetically sealed]
finish	translucent reeded

maximum circuit breaker loads

conductor size	1.5mm²		2.5mm ²		1.5mm²		2.5mm ²	
circuit breaker type	C10	C13	C16	C20	B10	B13	B16	B20
luminaire quantity	10	14	17	22	6	8	10	13



NOTE: Tridonic drivers are designed for a life-time as stated when operating under normal reference conditions with a failure probability of < 10%. lifetime declarations do not represent warranty claim. driver is not covered under warranty if it has been opened | maximum circuit breaker values are calculated from inrush current. calculations use typical values from ABB series \$200 as a reference, actual values may differ due to used circuit breaker types and installation environment | photometric data is nominal and intended for general information purposes only it is not to be relied upon nor used in place of photometry files issued by Survivor Lighting Pty Ltd. ± 5% measurement uncertainty | data subject to change without notice. E&OE

