

(::)

IK15

IP66


AT06

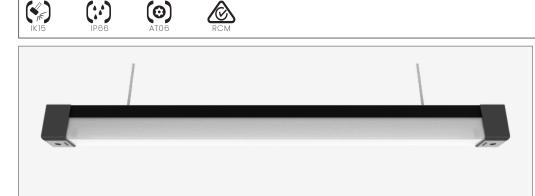
(0)

50 eco suspended - SVR050ECO-SUS0500-DA2930060-BLK

 $\langle c \rangle$







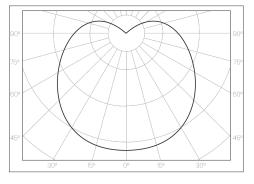


| 125 joules impact resistance | country of origin |
|---|-------------------|
| hermetically sealed light module cassette | Australia |
| security torx tamper-proof fasteners | |
| | accreditations |

| range | 50 eco suspended |
|--------------|---|
| product code | SVR050ECO-SUS0500-DA2930060-BLK |
| description | Extruded aluminium mounting base with durable polyester powder coat finish and impact-resistant GRP security caps |
| | Impact-resistant UV-stabilised high-transmission polycarbonate light module diffuser |
| | Serviceable replaceable and upgradable light module cassette |
| | Internal socket drive security-torx 304 stainless steel security fasteners |
| | Integral energy efficient Zhaga compliant Tridonic LED modules and power supply unit |
| | Heavy-gauge stainless steel wire suspensions |
| | Internal stainless steel wire safety lanyards |
| | 1.0 m circular flex connection |

applications highly robust suspended luminaire that enhances safety and security in challenging environments. a durable construction ensures dependable operation and superior performance under harsh operating conditions; ideal for applications such as transportation, custodial, public areas, and secure healthcare

polar curve



data subject to change without notice. E&OE © SURVIVOR LIGHTING PTY LTD 2023. ALL RIGHTS RESERVED. NO PART OF THIS DOCUMENT MAY BE REPRODUCED, ALTERED, DISTRIBUTED, OR USED IN ANY MANNER WITHOUT PRIOR WRITTEN PERMISSION OF SURVIVOR LIGHTING PTY LTD

(SURVIVOR)

Australian Made and Owned DALI Alliance

EESS RCM

warranty

7-year standard 10-year on application

standards

AS/NZS 60598.1:2017 AS/NZS 60598.2.1:2014 AS 60529-2004 IEC/EN 62262:2002+A1:2021 ANSI/IES LM-79-19 ANSI/IES LM-80-21 ANSI/IES TM-21-21

1



50 eco suspended - SVR050ECO-SUS0500-DA2930060-BLK



(:•) (0) $\langle c \rangle$ DAL driver manufacturer Tridonic 10 01 control interface DALI-2 dimming range 1 - 100 % switch-on time < 700 ms Ĥ switch-off time < 30 ms L • w rated lifetime > 100,000 h dimensions [mm] L - length 460 72 light source W - width manufacturer Tridonic H - height 99 technology linear LED module operating mode constant current delivered lumens 723 Im colour rendering index 90 mounting correlated colour temperature 3000 K type suspended colour tolerance 3 SDCM 2.0 m heavy duty stainless steel method CTL ≥ 600 V orientation horizontal burning position lumen maintenance [L80F10] > 72,000 h mounting base + end caps electrical material extruded aluminium base + GRP security end 220 - 240 V rated supply voltage caps 0 / 50 / 60 Hz mains frequency finish black texture polyester powder coat + black GRP 7.49 W power consumption leakage current < 700 µA in-rush current 13.6 A / 304 µs light module cassette power factor [0.86 material high-transmission + uv-stabilised extruded THD 19% polycarbonate [hermetically sealed] overvoltage protection 320 V AC / 48 h finish translucent reeded mains surge protection [L-N] 1 kV

maximum circuit breaker loads

mains surge protection [L/N-PE]

| conductor size | 1.5mm² | | 2.5mm ² | | 1.5mm² | | 2.5mm ² | |
|----------------------|--------|-----|--------------------|-----|--------|-----|--------------------|-----|
| circuit breaker type | C10 | C13 | C16 | C20 | B10 | B13 | B16 | B20 |
| luminaire quantity | 30 | 38 | 46 | 58 | 18 | 23 | 28 | 35 |

2 kV



sales@survivorlighting.com +61 2 9191 9800

NOTE: Tridonic drivers are designed for a life-time as stated when operating under normal reference conditions with a failure probability of < 10%. lifetime declarations do not represent warranty claim. driver is not covered under warranty if it has been opened | maximum circuit breaker values are calculated from inrush current. calculations use typical values from ABB series \$200 as a reference. actual values may differ due to used circuit breaker series and installation environment | photometric data is nominal and intended for general information purposes only. it is not to be relied upon nor used in place of photometry files issued by Survivor Lighting Pty Ltd. ± 5% measurement uncertainty | data subject to change without notice. E&OE