

50 eco suspended - SVR050ECO-SUS0500-FXD830100-WHT



country of origin

accreditations

Australian Made and Owned

Australia

eess rcm

warranty 7-year standard 10-year on application

standards

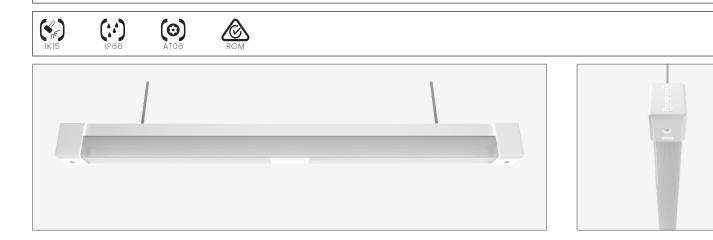
AS/NZS 60598.1:2017 AS/NZS 60598.2.1:2014 AS 60529-2004

ANSI/IES LM-79-19

ANSI/IES LM-80-21

ANSI/IES TM-21-21

IEC/EN 62262:2002+A1:2021

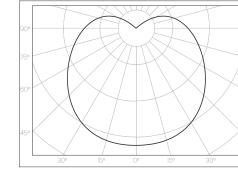


IK15	125 joules impact resistance
IP66	hermetically sealed light module cassette
AT06	security torx tamper-proof fasteners
range	50 eco suspended

product code	SVR050ECO-SUS0500-FXD830100-WHT				
description	Extruded aluminium mounting base with durable polyester powder coat finish and impact-resistant GRP security caps				
	Impact-resistant UV-stabilised high-transmission polycarbonate light module diffuser				
	Serviceable replaceable and upgradable light module cassette				
	Internal socket drive security-torx 304 stainless steel security fasteners				
	Integral energy efficient Zhaga compliant Tridonic LED modules and power supply unit				
	Heavy-gauge stainless steel wire suspensions				
	Internal stainless steel wire safety lanyards				
	1.0 m circular flex connection				

applications highly robust suspended luminaire that enhances safety and security in challenging environments. a durable construction ensures dependable operation and superior performance under harsh operating conditions; ideal for applications such as transportation, custodial, public areas, and secure healthcare

polar curve





(SURVIVOR) sales@survivorlighting.com +61 2 9191 9800

data subject to change without notice. E&OE

© SURVIVOR LIGHTING FTY LTD 2023. ALL RIGHTS RESERVED. NO PART OF THIS DOCUMENT MAY BE REPRODUCED, ALTERED, DISTRIBUTED, OR USED IN ANY MANNER WITHOUT PRIOR WRITTEN PERMISSION OF SURVIVOR LIGHTING PTY LTD



50 eco suspended - SVR050ECO-SUS0500-FXD830100-WHT



(**) IK15 IP66 AT06

driver

manufacturer

control interface

dimming range switch-on time

switch-off time

rated lifetime





fixed output

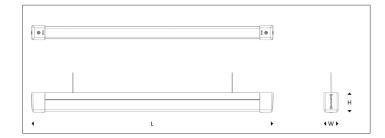
_

Tridonic

< 700 ms

< 30 ms

> 100,000 h



light source		W - width	72
manufacturer	Tridonic	H - height	99
technology	linear LED module		
operating mode	constant current		
delivered lumens	1417 lm		
colour rendering index	80	mounting	
correlated colour temperature	3000 K	type	suspended
colour tolerance	3 SDCM	method	2.0 m heavy duty stainless steel
CTI	≥ 600 V	orientation	horizontal burning position
lumen maintenance [L80F10]	> 72,000 h		······

electrical

rated supply voltage	220 - 240 V			
mains frequency	0 / 50 / 60 Hz			
power consumption	12.49 W			
leakage current	< 700 µA			
in-rush current	13.6 A / 304 µs			
power factor [0.86			
THD	19%			
overvoltage protection	320 V AC / 48 h			
mains surge protection [L-N]	1 kV			
mains surge protection [L/N-PE]	2 kV			

mounting base + end caps

dimensions [mm]

460

L - length

material	extruded aluminium base + GRP security end caps
finish	white texture polyester powder coat + white GRF

light module cassette

material	high-transmission + uv-stabilised extruded polycarbonate [hermetically sealed]
finish	translucent reeded

maximum circuit breaker loads

conductor size	1.5mm²		2.5mm²		1.5mm²		2.5mm ²	
circuit breaker type	C10	C13	C16	C20	B10	B13	B16	B20
luminaire quantity	30	38	46	58	18	23	28	35



sales@survivorlighting.com +61 2 9191 9800

NOTE: Tridonic drivers are designed for a life-time as stated when operating under normal reference conditions with a failure probability of < 10%. lifetime declarations do not represent warranty claim. driver is not covered under warranty if it has been opened | maximum circuit breaker values are colculated from inrush current. calculations use typical values from ABB series \$200 as a reference. actual values may differ due to used circuit breaker types and installation environment | photometric data is nominal and intended for general information purposes only. it is not to be relied upon nor used in place of photometry files issued by Survivor Lighting Pty Ltd. ± 5% measurement uncertainty | data subject to change without notice. E&OE