

## 50 eco suspended - SVR050ECO-SUS0700-FXD830040-BLK

























RCM

warranty 7-year standard 10-year on application

standards

AS/NZS 60598.1:2017 AS/NZS 60598.2.1:2014 AS 60529-2004

ANSI/IES LM-79-19

ANSI/IES LM-80-21

ANSI/IES TM-21-21

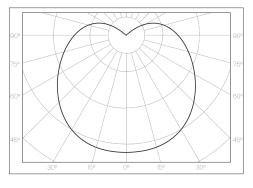
IEC/EN 62262:2002+A1:2021


IK15	125 joules impact resistance	country of origin
IP66	hermetically sealed light module cassette	Australia
AT06	security torx tamper-proof fasteners	
		accreditations
		Australian Made and Owned
range	50 eco suspended	EESS

product code	SVR050ECO-SUS0700-FXD830040-BLK
description	Extruded aluminium mounting base with durable polyester powder coat finish and impact-resistant GRP security caps
	Impact-resistant UV-stabilised high-transmission polycarbonate light module diffuser
	Serviceable replaceable and upgradable light module cassette
	Internal socket drive security-torx 304 stainless steel security fasteners
	Integral energy efficient Zhaga compliant Tridonic LED modules and power supply unit
	Heavy-gauge stainless steel wire suspensions
	Internal stainless steel wire safety lanyards
	1.0 m circular flex connection

applications highly robust suspended luminaire that enhances safety and security in challenging environments. a durable construction ensures dependable operation and superior performance under harsh operating conditions; ideal for applications such as transportation, custodial, public areas, and secure healthcare

## polar curve





(SURVIVOR)

© SURVIVOR LIGHTING FTY LTD 2023. ALL RIGHTS RESERVED. NO PART OF THIS DOCUMENT MAY BE REPRODUCED, ALTERED, DISTRIBUTED, OR USED IN ANY MANNER WITHOUT PRIOR WRITTEN PERMISSION OF SURVIVOR LIGHTING PTY LTD



# 50 eco suspended - SVR050ECO-SUS0700-FXD830040-BLK



## $(\cdot)$ (0)

driver

manufacturer

control interface

dimming range switch-on time

switch-off time

rated lifetime

electrical

rated supply voltage

power consumption

overvoltage protection mains surge protection [L-N]

mains frequency

leakage current

in-rush current

power factor [

THD



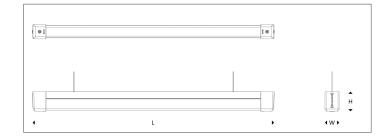
## Tridonic

fixed output

< 700 ms

< 50 ms

> 100,000 h



#### light source W - width manufacturer Tridonic H - height technology linear LED module operating mode constant current delivered lumens 1134 Im colour rendering index 80 3000 K correlated colour temperature colour tolerance 3 SDCM CTI ≥ 600 V lumen maintenance [L80F10] > 72,000 h

### mounting

m

fir

dimensions [mm]

690 72

99

L - length

type	suspended
method	2.0 m heavy duty stainless steel
orientation	horizontal burning position

### mounting base + end caps

aterial	extruded aluminium base + GRP security end caps
ish	black texture polyester powder coat + black GR

### light module cassette

material	high-transmission + uv-stabilised extruded polycarbonate [hermetically sealed]
finish	translucent reeded

### maximum circuit breaker loads

mains surge protection [L/N-PE]

conductor size	1.5mm²		2.5mm <sup>2</sup>		1.5mm²		2.5mm²	
circuit breaker type	C10	C13	C16	C20	B10	B13	B16	B20
luminaire quantity	21	28	36	45	13	17	22	27

220 - 240 V

9.99 W

0.94

10%

1 kV

2 kV

< 350 µA 22.4 A / 176 µs

0 / 50 / 60 Hz

320 V AC / 48 h



sales@survivorlighting.com +61 2 9191 9800

NOTE: Tridonic drivers are designed for a life-time as stated when operating under normal reference conditions with a failure probability of <10%. lifetime declarations do not represent warranty claim. driver is not covered under warranty if it has been opened | maximum circuit breaker values are calculated from inrush current. calculations use typical values from ABB series \$200 as a reference, actual values may differ due to used circuit breaker types and installation environment | photometric data is nominal and intended for general information purposes only: it is not to be relied upon nor used in place of photometry files issued by Survivor Lighting Pty Ltd. ± 5% measurement uncertainty | data subject to change without notice. E&OE