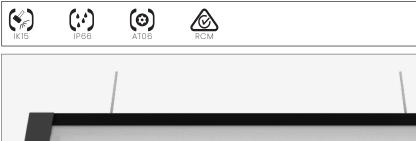


50 eco suspended - SVR050ECO-SUS1500-FXD850020-BLK







standards

AS/NZS 60598.1:2017

ANSI/IES LM-79-19

ANSI/IES LM-80-21

ANSI/IES TM-21-21

AS/NZS 60598.2.1:2014 AS 60529-2004

IEC/EN 62262:2002+A1:2021

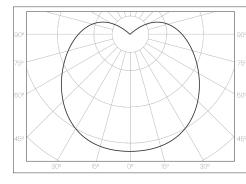
IK15	125 joules impact resistance	country of origin		
IP66	hermetically sealed light module cassette	Australia		
AT06	security torx tamper-proof fasteners			
		accreditations		
range	50 eco suspended	Australian Made and Owned EESS		
product code	SVR050ECO-SUS1500-FXD850020-BLK			
description	Extruded aluminium mounting base with durable polyester powder coat finish and impact-resistant GRP security caps			
	Impact-resistant UV-stabilised high-transmission polycarbonate light module diffuser	warranty		
	Serviceable replaceable and upgradable light module cassette	7-year standard		
	Internal socket drive security-torx 304 stainless steel security fasteners	10-year on application		
	Integral energy efficient 7bagg compliant Tridonic LED modules and nower			

Integral energy efficient Zhaga compliant Tridonic LED modules and power supply unit Heavy-gauge stainless steel wire suspensions Internal stainless steel wire safety lanyards

1.0 m circular flex connection

applications highly robust suspended luminaire that enhances safety and security in challenging environments. a durable construction ensures dependable operation and superior performance under harsh operating conditions; ideal for applications such as transportation, custodial, public areas, and secure healthcare

polar curve





(SURVIVOR) | sales@su

sales@survivorlighting.com +61 2 9191 9800

data subject to change without notice. E&OE



50 eco suspended - SVR050ECO-SUS1500-FXD850020-BLK





RCM

driver

- manufacturer control interface dimming range
- switch-on time
- switch-off time
- rated lifetime

light source

technology

operating mode

delivered lumens

colour tolerance

CTI

electrical

rated supply voltage

power consumption

overvoltage protection mains surge protection [L-N]

mains frequency

leakage current

in-rush current

power factor [

THD

colour rendering index

correlated colour temperature

lumen maintenance [L80F10]

	01

fixed output

-

Tridonic

- < 600 ms
- < 20 ms

Tridonic

1462 lm

5000 K

3 SDCM

≥ 600 V

> 72,000 h

220 - 240 V

12.49 W

< 230 µA 23.0 A / 174 µs

0.98

6%

1 kV

2 kV

0 / 50 / 60 Hz

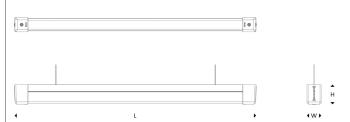
320 V AC / 48 h

80

linear LED module

constant current

> 100,000 h



dimensions [mm]

L - length	1530
W - width	72
H - height	99

mounting

m

fir

type	suspended
method	2.0 m heavy duty stainless steel
orientation	horizontal burning position

mounting base + end caps

aterial	extruded aluminium base + GRP security end caps
iish	black texture polyester powder coat + black GR

light module cassette

material	high-transmission + uv-stabilised extruded polycarbonate [hermetically sealed]
finish	translucent reeded

maximum circuit breaker loads

mains surge protection [L/N-PE]

conductor size	1.5mm²		2.5mm²		1.5mm²		2.5mm ²	
circuit breaker type	C10	C13	C16	C20	B10	B13	B16	B20
luminaire quantity	21	28	35	45	13	17	21	27



sales@survivorlighting.com +61 2 9191 9800

NOTE: Tridonic drivers are designed for a life-time as stated when operating under normal reference conditions with a failure probability of < 10%. lifetime declarations do not represent warranty claim. driver is not covered under warranty if it has been opened | maximum circuit breaker values are calculated from inrush current. calculations use typical values from ABB series \$200 as a reference. actual values may differ due to used circuit breaker types and installation environment | photometric data is nominal and intended for general information purposes only. it is not to be relied upon nor used in place of photometry files issued by Survivor Lighting Pty Ltd. ± 5% measurement uncertainty | data subject to change without notice. E&OE