

50 eco suspended - SVR050ECO-SUS1500-FXD940100-BLK
























| IK15 | 125 joules impact resistance |
|------|---|
| IP66 | hermetically sealed light module cassette |
| AT06 | security torx tamper-proof fasteners |

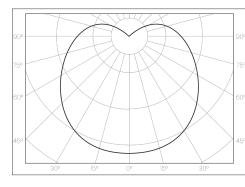
| IP66 | hermetically sealed light module cassette |
|------|---|
| AT06 | security torx tamper-proof fasteners |

| range | 50 eco suspended |
|--------------|---------------------------------|
| product code | SVR050ECO-SUS1500-FXD940100-BLK |

| description | Extruded aluminium mounting base with durable polyester powder coat finish and impact-resistant GRP security caps |
|-------------|---|
| | Impact-resistant UV-stabilised high-transmission polycarbonate light module diffuser |
| | Serviceable replaceable and upgradable light module cassette |
| | Internal socket drive security-torx 304 stainless steel security fasteners |
| | Integral energy efficient Zhaga compliant Tridonic LED modules and power supply unit |
| | Heavy-gauge stainless steel wire suspensions |
| | Internal stainless steel wire safety lanyards |
| | 1.0 m circular flex connection |

applications highly robust suspended luminaire that enhances safety and security in challenging environments. a durable construction ensures dependable operation and superior performance under harsh operating conditions; ideal for applications such as transportation, custodial, public areas, and secure healthcare

polar curve





SVR_SVR050ECO-SUS1500-FXD940100-BLK_2308-

PDS-

sales@survivorlighting.com +61 2 9191 9800

data subject to change without notice. E&OE

1

accreditations

country of origin

Australia

Australian Made and Owned EESS RCM

warranty

7-year standard 10-year on application

standards

AS/NZS 60598.1:2017 AS/NZS 60598.2.1:2014 AS 60529-2004 IEC/EN 62262:2002+A1:2021 ANSI/IES LM-79-19 ANSI/IES LM-80-21 ANSI/IES TM-21-21



50 eco suspended - SVR050ECO-SUS1500-FXD940100-BLK



(\cdot) (0)

driver

manufacturer

control interface

dimming range

switch-on time

switch-off time

rated lifetime

light source

manufacturer

operating mode

delivered lumens

colour tolerance

CTI

electrical

rated supply voltage

power consumption

overvoltage protection mains surge protection [L-N]

mains frequency

leakage current

in-rush current

power factor [

THD

colour rendering index

correlated colour temperature

lumen maintenance [L80F10]

technology





Tridonic

fixed output

- < 600 ms
- < 20 ms

Tridonic

6292 lm

4000 K

3 SDCM

≥ 600 V

> 72,000 h

220 - 240 V

62.44 W

< 230 µA

0.98

6%

1 kV

2 kV

0 / 50 / 60 Hz

23.0 A / 174 µs

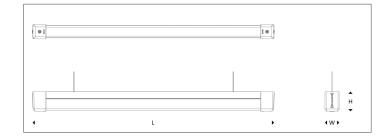
320 V AC / 48 h

90

linear LED module

constant current

> 100,000 h



dimensions [mm]

| - length | 1530 |
|------------|------|
| V - width | 72 |
| H - height | 99 |

mounting

V

H

m

fir

| type | suspended |
|-------------|----------------------------------|
| method | 2.0 m heavy duty stainless steel |
| orientation | horizontal burning position |

mounting base + end caps

| aterial | extruded aluminium base + GRP security end caps |
|---------|---|
| ish | black texture polyester powder coat + black GR |

light module cassette

| material | high-transmission + uv-stabilised extruded polycarbonate [hermetically sealed] |
|----------|---|
| finish | translucent reeded |

maximum circuit breaker loads

mains surge protection [L/N-PE]

| conductor size | 1.5mm² | | 2.5mm² | | 1.5mm² | | 2.5mm ² | |
|----------------------|--------|-----|--------|-----|--------|-----|--------------------|-----|
| circuit breaker type | C10 | C13 | C16 | C20 | B10 | B13 | B16 | B20 |
| luminaire quantity | 21 | 28 | 35 | 45 | 13 | 17 | 21 | 27 |



sales@survivorlighting.com +61 2 9191 9800

NOTE: Tridonic drivers are designed for a life-time as stated when operating under normal reference conditions with a failure probability of <10%. lifetime declarations do not represent warranty claim. driver is not covered under warranty if it has been opened | maximum circuit breaker values are calculated from inrush current. calculations use typical values from ABB series \$200 as a reference, actual values may differ due to used circuit breaker types and installation environment | photometric data is nominal and intended for general information purposes only. it is not to be relied upon nor used in place of photometry files issued by Survivor Lighting Pty Ltd. ± 5% measurement uncertainty | data subject to change without notice. E&OE