

50 eco suspended - SVR050ECO-SUS1800-FXD850080-WHT



Ċ

country of origin

accreditations

AS/NZS 60598.2.1:2014 AS 60529-2004

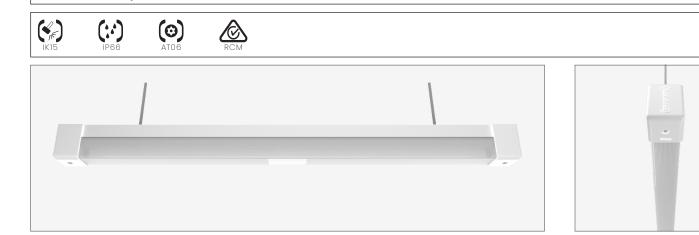
ANSI/IES LM-79-19

ANSI/IES LM-80-21

ANSI/IES TM-21-21

IEC/EN 62262:2002+A1:2021

Australia

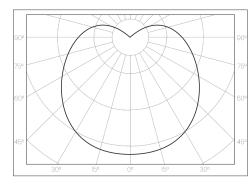


| IK15 | 125 joules impact resistance |
|------|---|
| IP66 | hermetically sealed light module cassette |
| AT06 | security torx tamper-proof fasteners |
| | |

| range | 50 eco suspended | Australian Made and Owned EESS | | |
|--------------|---|-----------------------------------|--|--|
| product code | SVR050ECO-SUS1800-FXD850080-WHT | RCM | | |
| description | Extruded aluminium mounting base with durable polyester powder coat finish and impact-resistant GRP security caps | | | |
| | Impact-resistant UV-stabilised high-transmission polycarbonate light module diffuser | warranty | | |
| | Serviceable replaceable and upgradable light module cassette | 7-year standard | | |
| | Internal socket drive security-torx 304 stainless steel security fasteners | 10-year on application | | |
| | Integral energy efficient Zhaga compliant Tridonic LED modules and power supply unit | | | |
| | Heavy-gauge stainless steel wire suspensions | | | |
| | Internal stainless steel wire safety lanyards | standards | | |
| | 1.0 m circular flex connection | AS/NZS 60598.1:2017 | | |

applications highly robust suspended luminaire that enhances safety and security in challenging environments. a durable construction ensures dependable operation and superior performance under harsh operating conditions; ideal for applications such as transportation, custodial, public areas, and secure healthcare

polar curve





SVR_SVR050ECO-SUSI800-FXD850080-WHT_2308-0

PDS-

sales@survivorlighting.com +61 2 9191 9800

data subject to change without notice. E&OE



50 eco suspended - SVR050ECO-SUS1800-FXD850080-WHT



driver

manufacturer

control interface

dimming range

switch-on time

switch-off time

rated lifetime

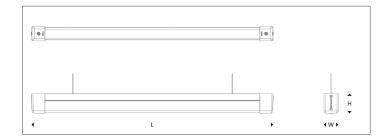




fixed output

-

- < 600 ms
- < 20 ms
- > 100,000 h



72 light source W - width manufacturer Tridonic H - height 99 technology linear LED module operating mode constant current delivered lumens 7019 lm colour rendering index 80 mounting 5000 K correlated colour temperature type suspended colour tolerance 3 SDCM 2.0 m heavy duty stainless steel method CTI ≥ 600 V orientation horizontal burning position lumen maintenance [L80F10] > 72,000 h

m

fir

electrical

| rated supply voltage | 220 - 240 V |
|---------------------------------|-----------------|
| mains frequency | 0 / 50 / 60 Hz |
| power consumption | 59.95 W |
| leakage current | < 230 µA |
| in-rush current | 23.0 A / 174 µs |
| power factor [| 0.98 |
| THD | 6% |
| overvoltage protection | 320 V AC / 48 h |
| mains surge protection [L-N] | 1 kV |
| mains surge protection [L/N-PE] | 2 kV |

mounting base + end caps

dimensions [mm]

1810

L - length

| aterial | extruded aluminium base + GRP security end caps |
|---------|---|
| ish | white texture polyester powder coat + white GRF |

light module cassette

| material | high-transmission + uv-stabilised extruded polycarbonate [hermetically sealed] |
|----------|---|
| finish | translucent reeded |

maximum circuit breaker loads

| conductor size | 1.5mm² | | 2.5mm ² | | 1.5mm² | | 2.5mm² | |
|----------------------|--------|-----|--------------------|-----|--------|-----|--------|-----|
| circuit breaker type | C10 | C13 | C16 | C20 | B10 | B13 | B16 | B20 |
| luminaire quantity | 21 | 28 | 35 | 45 | 13 | 17 | 21 | 27 |



sales@survivorlighting.com +61 2 9191 9800

NOTE: Tridonic drivers are designed for a life-time as stated when operating under normal reference conditions with a failure probability of < 10%. lifetime declarations do not represent warranty claim. driver is not covered under warranty if it has been opened | maximum circuit breaker values are calculated from inrush current. calculations use typical values from ABB series \$200 as a reference. actual values may differ due to used circuit breaker types and installation environment | photometric data is nominal and intended for general information purposes only. it is not to be relied upon nor used in place of photometry files issued by Survivor Lighting Pty Ltd. ± 5% measurement uncertainty | data subject to change without notice. E&OE