

50 eco suspended - SVR050ECO-SUS2100-FXD927040-WHT



Made and Owned

10-year on application

AS/NZS 60598.1:2017

ANSI/IES LM-79-19

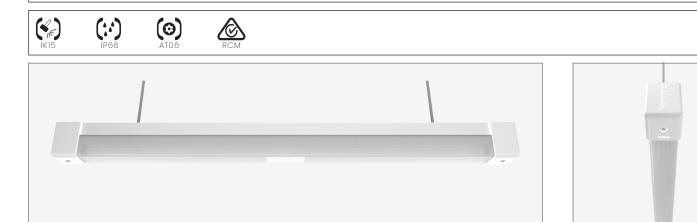
ANSI/IES LM-80-21

ANSI/IES TM-21-21

AS/NZS 60598.2.1:2014 AS 60529-2004

IEC/EN 62262:2002+A1:2021

standards



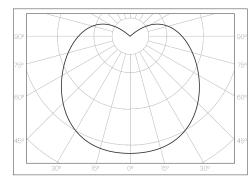
| IK15 | 125 joules impact resistance | country of origin | | |
|--------------|--|-----------------------------|--|--|
| IP66 | P66 hermetically sealed light module cassette | | | |
| AT06 | security torx tamper-proof fasteners | | | |
| | | accreditations | | |
| range | 50 eco suspended | Australian Made and EESS | | |
| product code | SVR050ECO-SUS2100-FXD927040-WHT | RCM | | |
| description | Extruded aluminium mounting base with durable polyester powder coat finish and impact-resistant GRP security caps | | | |
| | Impact-resistant UV-stabilised high-transmission polycarbonate light module diffuser | warranty | | |
| | Serviceable replaceable and upgradable light module cassette | 7-year standard | | |

Serviceable replaceable and upgradable light module cassette Internal socket drive security-torx 304 stainless steel security fasteners Integral energy efficient Zhaga compliant Tridonic LED modules and power supply unit Heavy-gauge stainless steel wire suspensions Internal stainless steel wire safety lanyards

1.0 m circular flex connection

applications highly robust suspended luminaire that enhances safety and security in challenging environments. a durable construction ensures dependable operation and superior performance under harsh operating conditions; ideal for applications such as transportation, custodial, public areas, and secure healthcare

polar curve





sales@survivorlighting.com +61 2 9191 9800

data subject to change without notice. E&OE



50 eco suspended - SVR050ECO-SUS2100-FXD927040-WHT



(\cdot) (0)

driver

manufacturer

control interface

dimming range switch-on time

switch-off time

rated lifetime

electrical

rated supply voltage

power consumption

overvoltage protection mains surge protection [L-N]

mains frequency

leakage current

in-rush current

power factor [

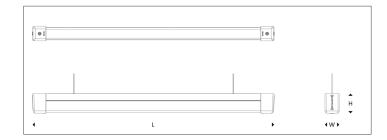
THD





| Tridonic | | | | | | |
|--------------|--|--|--|--|--|--|
| fixed output | | | | | | |

- < 700 ms
- < 50 ms
- > 100,000 h



light source manufacturer Tridonic technology linear LED module operating mode constant current delivered lumens 2164 lm colour rendering index 90 2700 K correlated colour temperature colour tolerance 3 SDCM CTI ≥ 600 V lumen maintenance [L80F10] > 72,000 h

mounting

m

fir

dimensions [mm]

2090 72

99

L - length

W - width

H - height

| type | suspended |
|-------------|----------------------------------|
| method | 2.0 m heavy duty stainless steel |
| orientation | horizontal burning position |

mounting base + end caps

| aterial | extruded aluminium base + GRP security end caps |
|---------|---|
| ish | white texture polyester powder coat + white GR |

light module cassette

| material | high-transmission + uv-stabilised extruded polycarbonate [hermetically sealed] |
|----------|---|
| finish | translucent reeded |

maximum circuit breaker loads

mains surge protection [L/N-PE]

| conductor size | 1.5mm² | | 2.5mm ² | | 1.5mm² | | 2.5mm ² | |
|----------------------|--------|-----|--------------------|-----|--------|-----|--------------------|-----|
| circuit breaker type | C10 | C13 | C16 | C20 | B10 | B13 | B16 | B20 |
| luminaire quantity | 10 | 14 | 18 | 22 | 6 | 8 | 11 | 13 |

220 - 240 V

0 / 50 / 60 Hz

320 V AC / 48 h

23.32 W

< 350 µA 22.4 A / 176 µs

0.97

8%

1 kV

2 kV



sales@survivorlighting.com +61 2 9191 9800

NOTE: Tridonic drivers are designed for a life-time as stated when operating under normal reference conditions with a failure probability of <10%. lifetime declarations do not represent warranty claim. driver is not covered under warranty if it has been opened | maximum circuit breaker values are calculated from inrush current. calculations use typical values from ABB series \$200 as a reference, actual values may differ due to used circuit breaker types and installation environment | photometric data is nominal and intended for general information purposes only. it is not to be relied upon nor used in place of photometry files issued by Survivor Lighting Pty Ltd. ± 5% measurement uncertainty | data subject to change without notice. E&OE