






Ċ



| IK17 | 175 joules impact resistance | | | | | |
|------|---|--|--|--|--|--|
| IP66 | hermetically sealed light module cassette | | | | | |
| AT06 | security torx tamper-proof fasteners | | | | | |

| country of | origin |
|------------|--------|
| Australia | |

accreditations

Australian Made and Owned EESS RCM

warranty

7-year standard 10-year on application

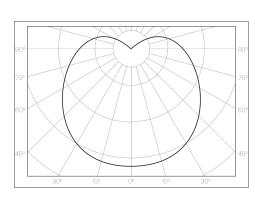
standards

AS/NZS 60598.1:2017 AS/NZS 60598.2.1:2014 AS 60529-2004 IEC/EN 62262:2002+A1:2021 ANSI/IES LM-79-19 ANSI/IES LM-80-21 ANSI/IES TM-21-21

| range | 100 classic naked-suspended |
|--------------|--|
| product code | SVR100CLA-NKS1000-FXD840040-BLK |
| description | Heavy-gauge aluminium suspension bracket with durable polyester powder coat finish |
| | Impact-resistant UV-stabilised high-transmission polycarbonate light module diffuser |
| | Serviceable replaceable and upgradable light module cassette Internal socket drive security-torx 304 stainless steel security fasteners |
| | Integral energy efficient Zhaga compliant Tridonic LED modules and power supply unit |
| | Heavy-gauge stainless steel wire suspensions |
| | 1.0 m circular flex connection |

extremely robust suspended luminaire that enhances safety and security applications in the most challenging environments. a durable construction ensures dependable operation and superior performance under harsh operating conditions; ideal for applications such as transportation, custodial, public areas, and secure healthcare

polar curve



sales@survivorlighting.com +61 2 9191 9800 (SURVIVOR) data subject to change without notice. E&OE



extreme lighting | no boundaries

100 classic naked-suspended - SVR100CLA-NKS1000-FXD840040-BLK



(::) (0)

driver

manufacturer

control interface

dimming range

switch-on time

switch-off time

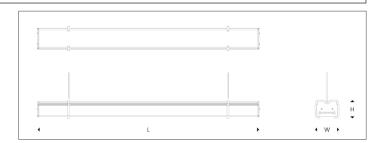
rated lifetime





fixed output

- < 700 ms
- < 50 ms
- > 100,000 h



| light source | | W - width | 121 |
|-------------------------------|-------------------|-------------|----------------------------------|
| manufacturer | Tridonic | H - height | 92 |
| technology | linear LED module | | |
| operating mode | constant current | | |
| delivered lumens | 1730 lm | | |
| colour rendering index | 80 | mounting | |
| correlated colour temperature | 4000 K | type | suspended |
| colour tolerance | 3 SDCM | method | 2.0 m heavy duty stainless steel |
| CTI | ≥ 600 V | orientation | horizontal burning position |
| lumen maintenance [L80F10] | > 72,000 h | ononcation | nonzonal barning position |
| | | | |

electrical

| rated supply voltage | 220 - 240 V |
|---------------------------------|-----------------|
| mains frequency | 0 / 50 / 60 Hz |
| power consumption | 14.99 W |
| leakage current | < 350 µA |
| in-rush current | 22.4 A / 176 µs |
| power factor [| 0.97 |
| THD | 8% |
| overvoltage protection | 320 V AC / 48 h |
| mains surge protection [L-N] | 1 kV |
| mains surge protection [L/N-PE] | 2 kV |

suspension bracket + end plates

| material | aluminium suspension bracket + aluminium security end plates |
|----------|--|
| finish | black texture polyester powder coat |

light module cassette

dimensions [mm]

860

L - length

| material | high-transmission + uv-stabilised extruded polycarbonate [hermetically sealed] |
|----------|---|
| finish | clear reeded |

maximum circuit breaker loads

| conductor size | 1.5mm² | | 2.5mm ² | | 1.5mm² | | 2.5mm² | |
|----------------------|--------|-----|--------------------|-----|--------|-----|--------|-----|
| circuit breaker type | C10 | C13 | C16 | C20 | B10 | B13 | B16 | B20 |
| luminaire quantity | 21 | 28 | 36 | 45 | 13 | 17 | 22 | 27 |



NOTE: Tridonic drivers are designed for a life-time as stated when operating under normal reference conditions with a failure probability of < 10%. lifetime declarations do not represent warranty claim. driver is not covered under warranty if it has been opened | maximum circuit breaker values are calculated from inrush current. calculations use typical values from ABB series \$200 as a reference, actual values may differ due to used circuit breaker types and installation environment | photometric data is nominal and intended for general information purposes only it is not to be relied upon nor used in place of photometry files issued by Survivor Lighting Pty Ltd. ± 5% measurement uncertainty | data subject to change without notice. E&OE