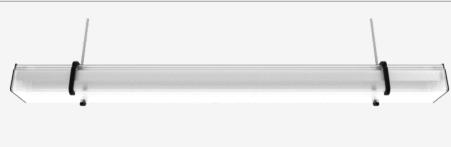


100 classic **naked-suspended** - SVR100CLA-NKS2900-FXD930060-BLK











| country | of | origin |
|-----------|----|--------|
| Australia | | |

AS/NZS 60598.1:2017 AS/NZS 60598.2.1:2014 AS 60529-2004

ANSI/IES LM-79-19

ANSI/IES LM-80-21

ANSI/IES TM-21-21

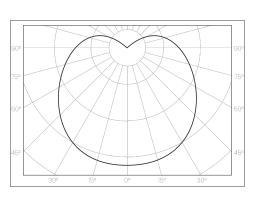
IEC/EN 62262:2002+A1:2021

IK17 175 joules impact resistance IP66 hermetically sealed light module cassette AT06 security torx tamper-proof fasteners

| | | accreditations | |
|-----------------------|---|--|--|
| range product code | 100 classic naked-suspended SVR100CLA-NKS2900-FXD930060-BLK | Australian Made and Owned EESS RCM | |
| description | Heavy-gauge aluminium suspension bracket with durable polyester powder coat finish | | |
| | Impact-resistant UV-stabilised high-transmission polycarbonate light module diffuser | warranty | |
| | Serviceable replaceable and upgradable light module cassette | 7-year standard | |
| | Internal socket drive security-torx 304 stainless steel security fasteners | 10-year on application | |
| | Integral energy efficient Zhaga compliant Tridonic LED modules and power supply unit | | |
| | Heavy-gauge stainless steel wire suspensions | | |
| | 1.0 m circular flex connection | standards | |

applications extremely robust suspended luminaire that enhances safety and security in the most challenging environments. a durable construction ensures dependable operation and superior performance under harsh operating conditions; ideal for applications such as transportation, custodial, public areas, and secure healthcare

polar curve



PDS-



sales@survivorlighting.com +61 2 9191 9800

data subject to change without notice. E&OE

© SURVIVOR LIGHTING FTY LTD 2023. ALL RIGHTS RESERVED. NO PART OF THIS DOCUMENT MAY BE REPRODUCED, ALTERED, DISTRIBUTED, OR USED IN ANY MANNER WITHOUT PRIOR WRITTEN PERMISSION OF SURVIVOR LIGHTING FTY LTD



extreme lighting | no boundaries

100 classic **naked-suspended** - SVR100CLA-NKS2900-FXD930060-BLK



(**) (**) (©) IK17 IP66 AT06

driver

manufacturer

control interface

dimming range switch-on time

switch-off time

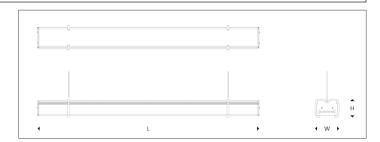
rated lifetime



Tridonic

fixed output

- -
- < 600 ms
- < 20 ms
- > 100,000 h



| | | - | |
|-------------------------------|-------------------|-------------|----------------------------------|
| light source | | W - width | 121 |
| manufacturer | Tridonic | H - height | 92 |
| technology | linear LED module | | |
| operating mode | constant current | | |
| delivered lumens | 7020 lm | | |
| colour rendering index | 90 | mounting | |
| correlated colour temperature | 3000 K | type | suspended |
| colour tolerance | 3 SDCM | method | 2.0 m heavy duty stainless steel |
| CTI | ≥ 600 V | orientation | horizontal burning position |
| lumen maintenance [L80F10] | > 72,000 h | onontation | |
| | | | |

electrical

| rated supply voltage | 220 - 240 V |
|---------------------------------|-----------------|
| mains frequency | 0 / 50 / 60 Hz |
| power consumption | 74.93 W |
| leakage current | < 230 µA |
| in-rush current | 23.0 A / 174 µs |
| power factor [| 0.98 |
| THD | 6% |
| overvoltage protection | 320 V AC / 48 h |
| mains surge protection [L-N] | 1 kV |
| mains surge protection [L/N-PE] | 2 kV |

suspension bracket + end plates

| material | aluminium suspension bracket + aluminium security end plates |
|----------|--|
| finish | black texture polyester powder coat |

light module cassette

dimensions [mm]

2820

L - length

| material | high-transmission + uv-stabilised extruded polycarbonate [hermetically sealed] |
|----------|---|
| finish | clear reeded |

maximum circuit breaker loads

| conductor size | 1.5mm² | | 2.5mm ² | | 1.5mm² | | 2.5mm ² | |
|----------------------|--------|-----|--------------------|-----|--------|-----|--------------------|-----|
| circuit breaker type | C10 | C13 | C16 | C20 | B10 | B13 | B16 | B20 |
| luminaire quantity | 10 | 14 | 17 | 22 | 6 | 8 | 10 | 13 |



sales@survivorlighting.com +61 2 9191 9800

NOTE: Tridonic drivers are designed for a life-time as stated when operating under normal reference conditions with a failure probability of < 10%. lifetime declarations do not represent warranty claim. driver is not covered under warranty if it has been opened | maximum circuit breaker values are calculated from inrush current. calculations use typical values from ABB series \$200 as a reference, actual values may differ due to used circuit breaker types and installation environment | photometric data is nominal and intended for general information purposes only, it is not to be relied upon nor used in place of photometry files issued by Survivor Lighting Pty Ltd. ± 5% measurement uncertainty | data subject to change without notice, E&OE