



100 classic semi-recessed - SVR100CLA-SRE1000-FXD930040-BLK

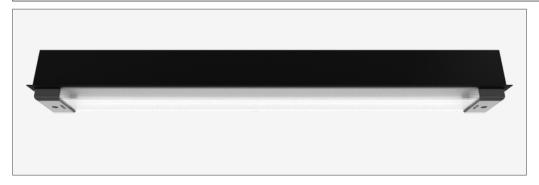














IP66 hermetically sealed light module cassette

AT06 security torx tamper-proof fasteners



country of origin

Australia

range 100 classic semi-recessed

product code SVR100CLA-SRE1000-FXD930040-BLK

product code Sykloucia Skilouu 1xD930040 Bi

Heavy-gauge extruded aluminium mounting base with durable polyester

powder coat finish and impact-resistant GRP security caps

Impact-resistant UV-stabilised high-transmission polycarbonate light

module diffuser

Serviceable replaceable and upgradable light module cassette
Internal socket drive security-torx 304 stainless steel security fasteners
Integral energy efficient Zhaga compliant Tridonic LED modules and power

supply unit

Direct-fix or recessed butterfly bracket Internal stainless steel wire safety lanyards

1.0 m circular flex connection

accreditations

Australian Made and Owned EESS

RCM

warranty

7-year standard 10-year on application

standards

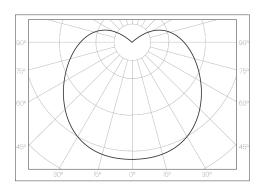
AS/NZS 60598.1:2017 AS/NZS 60598.2.1:2014 AS/NZS 60598.2.2:2016 AS 60529-2004 IEC/EN 62262:2002+A1:2021 ANSI/IES LM-79-19 ANSI/IES LM-80-21 ANSI/IES TM-21-21

applications

description

extremely robust semi-recessed luminaire that enhances safety and security in the most challenging environments. a durable construction ensures dependable operation and superior performance under harsh operating conditions; ideal for applications such as transportation, custodial, public areas, and secure healthcare

polar curve



data subject to change without notice. E&OE





100 classic semi-recessed - SVR100CLA-SRE1000-FXD930040-BLK









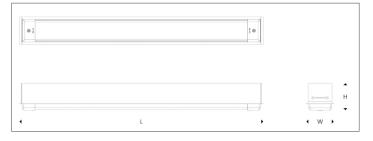


driver

manufacturer Tridonic control interface fixed output

dimming range

switch-on time < 700 ms switch-off time < 50 ms rated lifetime > 100,000 h



light source

manufacturer Tridonic

technology linear LFD module operating mode constant current

1404 lm delivered lumens colour rendering index 90 correlated colour temperature 3000 K colour tolerance 3 SDCM CTI ≥ 600 V lumen maintenance [L80F10] > 72,000 h

dimensions [mm]

L - length 990 W - width 138 H - height 138 cut-out - 975 L x 123 W

mounting

type semi-recessed

direct-fix or butterfly bracket method

orientation horizontal or vertical burning position

electrical

in-rush current

220 - 240 V rated supply voltage 0 / 50 / 60 Hz mains frequency 14.99 W power consumption leakage current < 350 µA

power factor [0.97

THD 8%

overvoltage protection 320 V AC / 48 h

mains surge protection [L-N] 1 kV mains surge protection [L/N-PE] 2 kV

mounting base + end caps

material extruded aluminium base + GRP security end

black texture polyester powder coat + black GRP finish

light module cassette

material high-transmission + uv-stabilised extruded

polycarbonate [hermetically sealed]

finish clear reeded

maximum circuit breaker loads

conductor size	1.5mm²		2.5mm ²		1.5mm²		2.5mm ²	
circuit breaker type	C10	C13	C16	C20	B10	B13	B16	B20
luminaire quantity	21	28	36	45	13	17	22	27

22.4 A / 176 µs



sales@survivorlighting.com +61 2 9191 9800