



100 classic surface - SVR100CLA-SUR2900-FXD930040-WHT

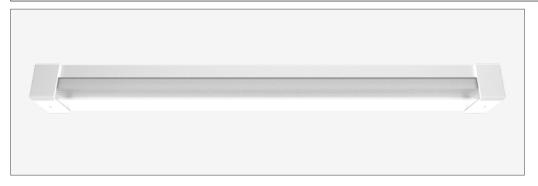














IK17 175 joules impact resistance

IP66 hermetically sealed light module cassette

ATO6 security torx tamper-proof fasteners

range 100 classic surface

product code SVR100CLA-SUR2900-FXD930040-WHT

Heavy-gauge extruded aluminium mounting base with durable polyester

powder coat finish and impact-resistant GRP security caps

Impact-resistant UV-stabilised high-transmission polycarbonate light

module diffuser

Serviceable replaceable and upgradable light module cassette Internal socket drive security-torx 304 stainless steel security fasteners

Integral energy efficient Zhaga compliant Tridonic LED modules and power

supply unit

Direct-fix surface mounted

Internal stainless steel wire safety lanyards

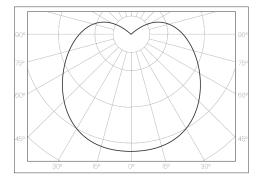
1.0 m circular flex connection

applications

description

extremely robust surface mounted luminaire that enhances safety and security in the most challenging environments. a durable construction ensures dependable operation and superior performance under harsh operating conditions; ideal for applications such as transportation, custodial, public areas, and secure healthcare

polar curve



country of origin

Australia

accreditations

Australian Made and Owned EESS

RCM

warranty

7-year standard 10-year on application

standards

AS/NZS 60598.1:2017 AS/NZS 60598.2.1:2014 AS 60529-2004 IEC/EN 62262:2002+A1:2021 ANSI/IES LM-79-19 ANSI/IES LM-80-21 ANSI/IES TM-21-21





100 classic surface - SVR100CLA-SUR2900-FXD930040-WHT









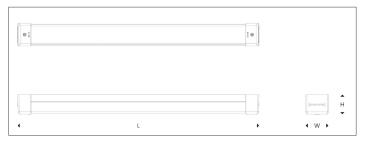


driver

manufacturer Tridonic control interface fixed output

dimming range

switch-on time < 600 ms switch-off time < 20 ms rated lifetime > 100,000 h



light source

manufacturer Tridonic

technology linear LFD module operating mode constant current

delivered lumens 4680 lm colour rendering index 90 correlated colour temperature 3000 K colour tolerance 3 SDCM

lumen maintenance [L80F10] > 72,000 h

dimensions [mm]

L - length 2930 112 W - width H - height 99

mounting

type surface mounted

direct-fix or wall bracket method

orientation horizontal or vertical burning position

electrical

CTI

220 - 240 V rated supply voltage 0 / 50 / 60 Hz mains frequency 49.95 W power consumption leakage current < 230 µA 23.0 A / 174 µs in-rush current

power factor [0.98

THD 6%

mains surge protection [L-N] 1 kV mains surge protection [L/N-PE] 2 kV

mounting base + end caps

material extruded aluminium base + GRP security end

white texture polyester powder coat + white GRP finish

light module cassette

material high-transmission + uv-stabilised extruded

polycarbonate [hermetically sealed]

finish clear reeded

maximum circuit breaker loads

overvoltage protection

conductor size	1.5mm²		2.5mm ²		1.5mm²		2.5mm ²	
circuit breaker type	C10	C13	C16	C20	B10	B13	B16	B20
luminaire quantity	10	14	17	22	6	8	10	13

320 V AC / 48 h

≥ 600 V



sales@survivorlighting.com +61 2 9191 9800