


(*)


(0)

IK15

100 eco surface - SVR100ECO-SUR0500-DA2840040-BLK









country of origin Australia

accreditations

Australian Made and Owned DALI Alliance EESS RCM

warranty

7-year standard 10-year on application

standards

AS/NZS 60598.1:2017 AS/NZS 60598.2.1:2014 AS 60529-2004 IEC/EN 62262:2002+A1:2021 ANSI/IES LM-79-19 ANSI/IES LM-80-21 ANSI/IES TM-21-21

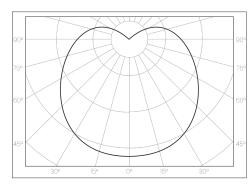
IP66	hermetically sealed light module cassette
AT06	security torx tamper-proof fasteners
rango	100 eco surface
range	ioo eco sullace

125 joules impact resistance

product codeSVR100ECO-SUR0500-DA2840040-BLKdescriptionExtruded aluminium mounting base with durable polyester powder coat
finish and impact-resistant GRP security caps
Impact-resistant UV-stabilised high-transmission polycarbonate light
module diffuser
Serviceable replaceable and upgradable light module cassette
Internal socket drive security-torx 304 stainless steel security fasteners
Integral energy efficient Zhaga compliant Tridonic LED modules and power
supply unit
Direct-fix surface mounted
Internal stainless steel wire safety lanyards
1.0 m circular flex connection

applications highly robust surface mounted luminaire that enhances safety and security in challenging environments. a durable construction ensures dependable operation and superior performance under harsh operating conditions; ideal for applications such as transportation, custodial, public areas, and secure healthcare

polar curve





(SURVIVOR) | sales@survivorlighting.com +61 2 9191 9800



100 eco surface - SVR100ECO-SUR0500-DA2840040-BLK



(::)(0) $\langle c \rangle$ DAL driver manufacturer Tridonic © 1 2.0 control interface DALI-2 dimming range 1 - 100 % switch-on time < 700 ms н switch-off time < 30 ms L W rated lifetime > 100,000 h dimensions [mm] L - length 460 light source W - width 112 manufacturer Tridonic H - height 99 technology linear LED module operating mode constant current 610 lm delivered lumens colour rendering index 80 mounting correlated colour temperature 4000 K type surface mounted colour tolerance 3 SDCM direct-fix or wall bracket method CTL ≥ 600 V orientation horizontal or vertical burning position lumen maintenance [L80F10] > 72,000 h mounting base + end caps electrical material extruded aluminium base + GRP security end 220 - 240 V rated supply voltage caps 0 / 50 / 60 Hz mains frequency finish black texture polyester powder coat + black GRP 5 W power consumption leakage current < 700 µA 13.6 A / 304 µs in-rush current light module cassette power factor [0.86 material high-transmission + uv-stabilised extruded THD 19% polycarbonate [hermetically sealed] overvoltage protection 320 V AC / 48 h finish translucent reeded mains surge protection [L-N] 1 kV mains surge protection [L/N-PE] 2 kV

maximum circuit breaker loads

conductor size	1.5mm²		2.5mm²		1.5mm²		2.5mm ²	
circuit breaker type	C10	C13	C16	C20	B10	B13	B16	B20
luminaire quantity	30	38	46	58	18	23	28	35



sales@survivorlighting.com +61 2 9191 9800

NOTE: Tridonic drivers are designed for a life-time as stated when operating under normal reference conditions with a failure probability of < 10% lifetime declarations do not represent warranty claim. driver is not covered under warranty if it has been opened | maximum circuit breaker values are calculated from inrush current. calculations use typical values from ABB series \$200 as a reference. actual values may differ due to used circuit breaker types and installation environment | photometric data is norminal and intended for general information purposes only. it is not to be relied upon nor used in place of photometry files issued by Survivor Lighting Pty Ltd. ± 5% measurement uncertainty | data subject to change without notice. E&OE