

100 eco surface - SVR100ECO-SUR2600-FXD850040-BLK





IK15











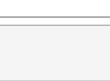














country of origin Australia

accreditations

EESS RCM

warranty 7-year standard 10-year on application

standards

AS/NZS 60598.1:2017 AS/NZS 60598.2.1:2014 AS 60529-2004

ANSI/IES LM-79-19

ANSI/IES LM-80-21

ANSI/IES TM-21-21

IEC/EN 62262:2002+A1:2021

1

Australian Made and Owned

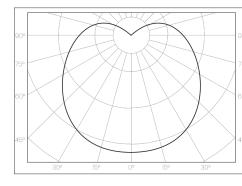
IP66	hermetically sealed light module cassette
AT06	security torx tamper-proof fasteners

125 joules impact resistance

100 eco surface				
SVR100ECO-SUR2600-FXD850040-BLK				
Extruded aluminium mounting base with durable polyester powder coat finish and impact-resistant GRP security caps				
Impact-resistant UV-stabilised high-transmission polycarbonate light module diffuser				
Serviceable replaceable and upgradable light module cassette				
Internal socket drive security-torx 304 stainless steel security fasteners				
Integral energy efficient Zhaga compliant Tridonic LED modules and power supply unit				
Direct-fix surface mounted				
Internal stainless steel wire safety lanyards				
1.0 m circular flex connection				

applications highly robust surface mounted luminaire that enhances safety and security in challenging environments. a durable construction ensures dependable operation and superior performance under harsh operating conditions; ideal for applications such as transportation, custodial, public areas, and secure healthcare

polar curve



(SURVIVOR)

sales@survivorlighting.com +61 2 9191 9800

data subject to change without notice. E&OE



100 eco surface - SVR100ECO-SUR2600-FXD850040-BLK



(::)(0)

driver

manufacturer

control interface

dimming range switch-on time

switch-off time

rated lifetime

light source manufacturer

technology

operating mode

delivered lumens

colour tolerance

CTI

electrical

rated supply voltage

power consumption

overvoltage protection mains surge protection [L-N]

mains frequency

leakage current

in-rush current

power factor [

THD

colour rendering index

correlated colour temperature

lumen maintenance [L80F10]





Tridonic

fixed output

< 700 ms

< 50 ms

Tridonic

5415 Im

5000 K

3 SDCM

≥ 600 V

> 72,000 h

220 - 240 V

44.96 W

< 350 µA 23.0 A / 174 µs

0.98

6%

1 kV

2 kV

0 / 50 / 60 Hz


320 V AC / 48 h

80

linear LED module

constant current

> 100,000 h



dimensions [mm]

L - length	2650
W - width	112
H - height	99

mounting

type	surface mounted
method	direct-fix or wall bracket
orientation	horizontal or vertical burning position

mounting base + end caps

material	extruded aluminium base + GRP security end
	caps
finish	black texture polyester powder coat + black GR

light module cassette

material	high-transmission + uv-stabilised extruded polycarbonate [hermetically sealed]
finish	translucent reeded

maximum circuit breaker loads

mains surge protection [L/N-PE]

conductor size	1.5mm²		2.5mm ²		1.5mm²		2.5mm²	
circuit breaker type	C10	C13	C16	C20	B10	B13	B16	B20
luminaire quantity	10	14	17	22	6	8	10	13



sales@survivorlighting.com +61 2 9191 9800

NOTE: Tridonic drivers are designed for a life-time as stated when operating under normal reference conditions with a failure probability of <10%. lifetime declarations do not represent warranty claim. driver is not covered under warranty if it has been opened | maximum circuit breaker values are calculated from inrush current. calculations use typical values from ABB series \$200 as a reference, actual values may differ due to used circuit breaker types and installation environment | photometric data is nominal and intended for general information purposes only. it is not to be relied upon nor used in place of photometry files issued by Survivor Lighting Pty Ltd. ± 5% measurement uncertainty | data subject to change without notice. E&OE