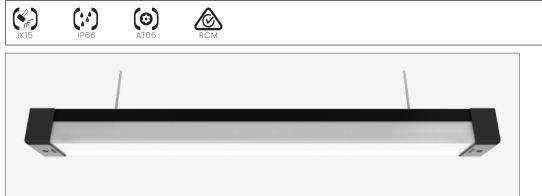


100 eco suspended - SVR100ECO-SUS0500-FXD930020-BLK







country of origin

accreditations

Australian Made and Owned

Australia

eess rcm

warranty 7-year standard 10-year on application

standards

AS/NZS 60598.1:2017 AS/NZS 60598.2.1:2014 AS 60529-2004

ANSI/IES LM-79-19

ANSI/IES LM-80-21

ANSI/IES TM-21-21

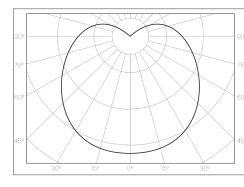
IEC/EN 62262:2002+A1:2021

IK15	125 joules impact resistance					
IP66	hermetically sealed light module cassette					
AT06	security torx tamper-proof fasteners					
range	100 eco suspended					

product code	SVR100ECO-SUS0500-FXD930020-BLK						
description	Extruded aluminium mounting base with durable polyester powder coat finish and impact-resistant GRP security caps						
	Impact-resistant UV-stabilised high-transmission polycarbonate light module diffuser						
	Serviceable replaceable and upgradable light module cassette						
	Internal socket drive security-torx 304 stainless steel security fasteners						
	Integral energy efficient Zhaga compliant Tridonic LED modules and power supply unit						
	Heavy-gauge stainless steel wire suspensions						
	Internal stainless steel wire safety lanyards						
	1.0 m circular flex connection						

applications highly robust suspended luminaire that enhances safety and security in challenging environments. a durable construction ensures dependable operation and superior performance under harsh operating conditions; ideal for applications such as transportation, custodial, public areas, and secure healthcare

polar curve





sales@survivorlighting.com +61 2 9191 9800

data subject to change without notice. E&OE



100 eco suspended - SVR100ECO-SUS0500-FXD930020-BLK



(:•)

driver

manufacturer

control interface

dimming range

switch-on time

switch-off time

rated lifetime

light source

manufacturer

electrical

rated supply voltage

power consumption

overvoltage protection mains surge protection [L-N]

mains frequency

leakage current

in-rush current

power factor [

THD



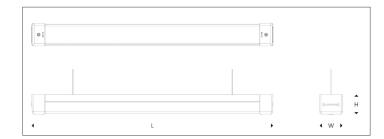
(0)



fixed output

Tridonic

- < 700 ms
- < 30 ms
- > 100,000 h



Tridonic

technology	linear LED module
operating mode	constant current
delivered lumens	248 lm
colour rendering index	90
correlated colour temperature	3000 K
colour tolerance	3 SDCM
CTI	≥ 600 V
lumen maintenance [L80F10]	> 72,000 h

mounting

dimensions [mm]

460 112

99

L - length

W - width

H - height

type	suspended
method	2.0 m heavy duty stainless steel
orientation	horizontal burning position

mounting base + end caps

material	extruded aluminium base + GRP security end
	caps
finish	black texture polyester powder coat + black GRP

light module cassette

material	high-transmission + uv-stabilised extruded polycarbonate [hermetically sealed]
finish	translucent reeded

maximum circuit breaker loads

mains surge protection [L/N-PE]

conductor size	1.5mm²		2.5mm²		1.5mm²		2.5mm²	
circuit breaker type	C10	C13	C16	C20	B10	B13	B16	B20
luminaire quantity	30	38	46	58	18	23	28	35

220 - 240 V

2.5 W

0.86

19%

1 kV

2 kV

< 700 µA 13.6 A / 304 µs

0 / 50 / 60 Hz

320 V AC / 48 h



sales@survivorlighting.com +61 2 9191 9800

NOTE: Tridonic drivers are designed for a life-time as stated when operating under normal reference conditions with a failure probability of <10%. lifetime declarations do not represent warranty claim. driver is not covered under warranty if it has been opened | maximum circuit breaker values are calculated from inrush current. calculations use typical values from ABB series \$200 as a reference, actual values may differ due to used circuit breaker types and installation environment | photometric data is nominal and intended for general information purposes only, it is not to be relied upon nor used in place of photometry files issued by Survivor Lighting Pty Ltd. ± 5% measurement uncertainty | data subject to change without notice. E&OE