

## 100 eco suspended - SVR100ECO-SUS2100-FXD865060-BLK


















country of origin

accreditations

Australian Made and Owned

Australia

EESS

RCM

warranty 7-year standard 10-year on application

standards

AS/NZS 60598.1:2017 AS/NZS 60598.2.1:2014 AS 60529-2004

ANSI/IES LM-79-19

ANSI/IES LM-80-21

ANSI/IES TM-21-21

IEC/EN 62262:2002+A1:2021

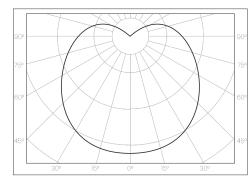
IK15	125 joules impact resistance
IP66	hermetically sealed light module cassette
AT06	security torx tamper-proof fasteners

range	100 eco suspended

product code	SVR100ECO-SUS2100-FXD865060-BLK					
description	Extruded aluminium mounting base with durable polyester powder coat finish and impact-resistant GRP security caps					
	Impact-resistant UV-stabilised high-transmission polycarbonate light module diffuser					
	Serviceable replaceable and upgradable light module cassette					
	Internal socket drive security-torx 304 stainless steel security fasteners					
	Integral energy efficient Zhaga compliant Tridonic LED modules and power supply unit					
	Heavy-gauge stainless steel wire suspensions					
	Internal stainless steel wire safety lanyards					
	1.0 m circular flex connection					

applications highly robust suspended luminaire that enhances safety and security in challenging environments. a durable construction ensures dependable operation and superior performance under harsh operating conditions; ideal for applications such as transportation, custodial, public areas, and secure healthcare

## polar curve





sales@survivorlighting.com +61 2 9191 9800 (SURVIVOR) data subject to change without notice. E&OE



## 100 eco suspended - SVR100ECO-SUS2100-FXD865060-BLK



# (:•)

manufacturer

control interface

dimming range switch-on time

switch-off time

rated lifetime

light source manufacturer

technology

operating mode

delivered lumens

colour tolerance

CTI

electrical

rated supply voltage

power consumption

overvoltage protection mains surge protection [L-N]

mains frequency

leakage current

in-rush current

power factor [

THD

colour rendering index

correlated colour temperature

lumen maintenance [L80F10]

driver



(0)



# Tridonic

fixed output

- < 700 ms
- < 50 ms

Tridonic

6356 lm

6500 K

3 SDCM

≥ 600 V

> 72,000 h

220 - 240 V

52.45 W

< 350 µA 22.4 A / 176 µs

0.97

8%

1 kV

2 kV

0 / 50 / 60 Hz

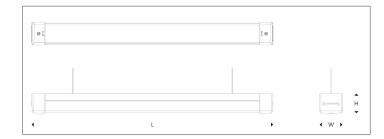
320 V AC / 48 h

80

linear LED module

constant current

> 100,000 h



## dimensions [mm]

L - length	2090
W - width	112
H - height	99

#### mounting

type	suspended
method	2.0 m heavy duty stainless steel
orientation	horizontal burning position

#### mounting base + end caps

material	extruded aluminium base + GRP security end
	caps
finish	black texture polyester powder coat + black GR

### light module cassette

material	high-transmission + uv-stabilised extruded polycarbonate [hermetically sealed]
finish	translucent reeded

### maximum circuit breaker loads

mains surge protection [L/N-PE]

conductor size	1.5mm²		2.5mm <sup>2</sup>		1.5mm²		2.5mm <sup>2</sup>	
circuit breaker type	C10	C13	C16	C20	B10	B13	B16	B20
luminaire quantity	10	14	18	22	6	8	11	13



sales@survivorlighting.com +61 2 9191 9800 (SURVIVOR)

NOTE: Tridonic drivers are designed for a life-time as stated when operating under normal reference conditions with a failure probability of <10%. lifetime declarations do not represent warranty claim. driver is not covered under warranty if it has been opened | maximum circuit breaker values are calculated from inrush current. calculations use typical values from ABB series \$200 as a reference, actual values may differ due to used circuit breaker types and installation environment | photometric data is nominal and intended for general information purposes only. it is not to be relied upon nor used in place of photometry files issued by Survivor Lighting Pty Ltd. ± 5% measurement uncertainty | data subject to change without notice. E&OE