

## 100 eco suspended - SVR100ECO-SUS2400-FXD865060-WHT



### $(\cdot \cdot)$ (0)
























country of origin Australia

accreditations

EESS RCM

warranty 7-year standard 10-year on application

standards

AS/NZS 60598.1:2017

ANSI/IES LM-79-19

ANSI/IES LM-80-21

ANSI/IES TM-21-21

AS/NZS 60598.2.1:2014 AS 60529-2004

IEC/EN 62262:2002+A1:2021

Australian Made and Owned

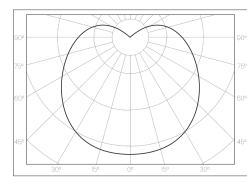
IK15	125 joules impact resistance					
IP66	hermetically sealed light module cassette					
AT06	security torx tamper-proof fasteners					

range	100 eco suspended
product code	SVR100ECO-SUS2400-FXD865060-WHT
description	Extruded aluminium mounting base with durable polyester powder coat finish and impact-resistant GRP security caps
	Impact-resistant UV-stabilised high-transmission polycarbonate light module diffuser
	Serviceable replaceable and upgradable light module cassette
	Internal socket drive security-torx 304 stainless steel security fasteners
	Integral energy efficient Zhaga compliant Tridonic LED modules and power supply unit
	Heavy-aquae stainless steel wire suspensions

Heavy-gauge stainless steel wire suspensions Internal stainless steel wire safety lanyards 1.0 m circular flex connection

applications highly robust suspended luminaire that enhances safety and security in challenging environments. a durable construction ensures dependable operation and superior performance under harsh operating conditions; ideal for applications such as transportation, custodial, public areas, and secure healthcare

## polar curve





sales@survivorlighting.com +61 2 9191 9800

data subject to change without notice. E&OE

© SURVIVOR LIGHTING PTY LTD 2023. ALL RIGHTS RESERVED. NO PART OF THIS DOCUMENT MAY BE REPRODUCED, ALTERED, DISTRIBUTED, OR USED IN ANY MANNER WITHOUT PRIOR WRITTEN PERMISSION OF SURVIVOR LIGHTING PTY LTD

1



## 100 eco suspended - SVR100ECO-SUS2400-FXD865060-WHT



## (:•)

driver

manufacturer

control interface

dimming range switch-on time

switch-off time

rated lifetime

light source manufacturer

technology

operating mode

delivered lumens

colour tolerance

CTI

electrical

rated supply voltage

power consumption

overvoltage protection mains surge protection [L-N]

mains frequency

leakage current

in-rush current

power factor [

THD

colour rendering index

correlated colour temperature

lumen maintenance [L80F10]



(0)



# Tridonic

fixed output

- < 700 ms
- < 50 ms

Tridonic

7264 Im

6500 K

3 SDCM

≥ 600 V

> 72,000 h

220 - 240 V

59.95 W

< 350 µA 22.4 A / 176 µs

0.98

6%

1 kV

2 kV

0 / 50 / 60 Hz

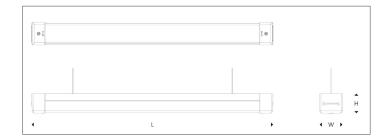
320 V AC / 48 h

80

linear LED module

constant current

> 100,000 h



## dimensions [mm]

L - length	2370
W - width	112
H - height	99

### mounting

m

fir

type	suspended
method	2.0 m heavy duty stainless steel
orientation	horizontal burning position

#### mounting base + end caps

aterial	extruded aluminium base + GRP security end
	caps
ish	white texture polyester powder coat + white GR

#### light module cassette

material	high-transmission + uv-stabilised extruded polycarbonate [hermetically sealed]
finish	translucent reeded

#### maximum circuit breaker loads

mains surge protection [L/N-PE]

conductor size	1.5mm²		2.5mm²		1.5mm²		2.5mm <sup>2</sup>	
circuit breaker type	C10	C13	C16	C20	B10	B13	B16	B20
luminaire quantity	10	14	18	22	6	8	11	13



sales@survivorlighting.com +61 2 9191 9800

NOTE: Tridonic drivers are designed for a life-time as stated when operating under normal reference conditions with a failure probability of <10%. lifetime declarations do not represent warranty claim. driver is not covered under warranty if it has been opened | maximum circuit breaker values are calculated from inrush current. calculations use typical values from ABB series \$200 as a reference, actual values may differ due to used circuit breaker types and installation environment | photometric data is nominal and intended for general information purposes only. it is not to be relied upon nor used in place of photometry files issued by Survivor Lighting Pty Ltd. ± 5% measurement uncertainty | data subject to change without notice. E&OE