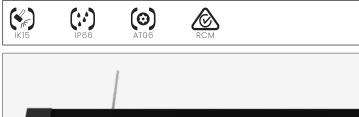


100 eco suspended - SVR100ECO-SUS2600-FXD927020-BLK







| IK15 | 125 joules impact resistance | country of origin | | |
|--------------|--|-----------------------------------|--|--|
| IP66 | hermetically sealed light module cassette | Australia | | |
| AT06 | security torx tamper-proof fasteners | | | |
| | | accreditations | | |
| range | 100 eco suspended | Australian Made and Owned EESS | | |
| product code | SVR100ECO-SUS2600-FXD927020-BLK | RCM | | |
| description | Extruded aluminium mounting base with durable polyester powder coat finish and impact-resistant GRP security caps | | | |
| | Impact-resistant UV-stabilised high-transmission polycarbonate light module diffuser | warranty | | |
| | Serviceable replaceable and upgradable light module cassette | 7-year standard | | |
| | Internal socket drive security-torx 304 stainless steel security fasteners | 10-year on application | | |
| | Integral energy efficient Zhaga compliant Tridonic LED modules and power | | | |

standards

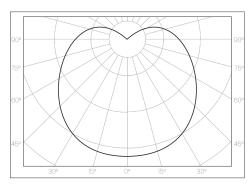
AS/NZS 60598.1:2017 AS/NZS 60598.2.1:2014 AS 60529-2004 IEC/EN 62262:2002+A1:2021 ANSI/IES LM-79-19 ANSI/IES LM-80-21 ANSI/IES TM-21-21

1.0 m circular flex connection applications highly robust suspended luminaire that enhances safety and security in challenging environments. a durable construction ensures dependable operation and superior performance under harsh operating conditions; ideal for applications such as transportation, custodial, public areas, and secure

healthcare

supply unit

polar curve



Heavy-gauge stainless steel wire suspensions

Internal stainless steel wire safety lanyards



(SURVIVOR)



100 eco suspended - SVR100ECO-SUS2600-FXD927020-BLK



(:•)

driver

manufacturer

control interface

dimming range switch-on time

switch-off time

rated lifetime

light source

manufacturer

operating mode

delivered lumens

colour tolerance

CTI

electrical

rated supply voltage

power consumption

overvoltage protection mains surge protection [L-N]

mains frequency

leakage current

in-rush current

power factor [

THD

colour rendering index

correlated colour temperature

lumen maintenance [L80F10]

technology



(0)



Tridonic

fixed output

- < 700 ms
- < 50 ms

Tridonic

1431 lm

2700 K

3 SDCM

≥ 600 V

> 72,000 h

220 - 240 V

14.99 W

< 350 µA 23.0 A / 174 µs

0.98

6%

1 kV

2 kV

0 / 50 / 60 Hz

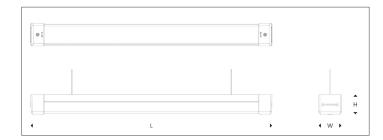
320 V AC / 48 h

90

linear LED module

constant current

> 100,000 h



dimensions [mm]

| L - length | 2650 |
|------------|------|
| W - width | 112 |
| H - height | 99 |

mounting

m

fir

| type | suspended |
|-------------|----------------------------------|
| method | 2.0 m heavy duty stainless steel |
| orientation | horizontal burning position |

mounting base + end caps

| aterial | extruded aluminium base + GRP security end caps |
|---------|---|
| ish | black texture polyester powder coat + black GRI |

light module cassette

| material | high-transmission + uv-stabilised extruded polycarbonate [hermetically sealed] |
|----------|---|
| finish | translucent reeded |

maximum circuit breaker loads

mains surge protection [L/N-PE]

| conductor size | 1.5mm² | | 2.5mm ² | | 1.5mm² | | 2.5mm² | |
|----------------------|--------|-----|--------------------|-----|--------|-----|--------|-----|
| circuit breaker type | C10 | C13 | C16 | C20 | B10 | B13 | B16 | B20 |
| luminaire quantity | 10 | 14 | 17 | 22 | 6 | 8 | 10 | 13 |



sales@survivorlighting.com +61 2 9191 9800

NOTE: Tridonic drivers are designed for a life-time as stated when operating under normal reference conditions with a failure probability of <10%. lifetime declarations do not represent warranty claim. driver is not covered under warranty if it has been opened | maximum circuit breaker values are calculated from inrush current. calculations use typical values from ABB series \$200 as a reference, actual values may differ due to used circuit breaker types and installation environment | photometric data is nominal and intended for general information purposes only: it is not to be relied upon nor used in place of photometry files issued by Survivor Lighting Pty Ltd. ± 5% measurement uncertainty | data subject to change without notice. E&OE

